PIG INDUSTRY QUALITY ASSURANCE GUARANTEE

Agriculture & Food



© Danish Agriculture & Food Council, Copenhagen 2021 6th Edition, 1st Issue

Contents

Introduction

The Danish Pig Meat Industry and The Danish Agriculture & Food Council

7

8

11

1 PRIMARY

1.1	Structure	12
1.1.1	Production cycle	12
1.1.2	Production infrastructure	14
1.1.3	Research, development and product testing	16
1.1.4	Training	16
1.1.5	Advisory Service	17
1.1.6	Control	17
1.1.7	Summary	18

1.2.1 7		
	The Danish pig breeding programme	19
1.2.2 F	Performance	19
1.2.3 (Trossbreeds	20
1.2.4 E	Breeding objectives	21
1.2.5 (Quality traits	21
1.2.6 F	Production traits	22
1.2.7 S	Selection Index	23
1.2.8 F	Performance testing	23
1.2.9 7	Fraceability	24
1.2.10 (Control of the breeding system	24
1.2.11 \$	ummary	24

1.3	Welfare	25
1.3.1	Legislation and industry agreements	25
1.3.2	Pig housing	25

1.3.3	Housing of sows and gilts	29
1.3.4	Management	29
1.3.5	Development of production and housing systems	30
1.3.6	Control	31
1.3.7	Summary	31

1.4	Environment	32
1.4.1	Legislation and industry agreements	32
1.4.2	Location and design of agricultural holdings	32
1.4.3	Slurry storage and spreading	33
1.4.4	Production systems	33
1.4.5	Control and monitoring	34
1.4.6	Summary	35

1.5	Health	36
1.5.1	Legislation and industry agreements	36
1.5.2	Health levels for pig herds: conventional and SPF	36
1.5.3	Regional Veterinary Officers and Veterinarians	36
1.5.4	Health and treatment	37
1.5.5	VETSTAT	39
1.5.6	Control	40
1.5.7	Summary	40

1.6	Feedstuffs	41
1.6.1	Legislation and industry agreements	41
1.6.2	Composition of feed	41
1.6.3	Raw materials	42
1.6.4	Standards for nutrients	43
1.6.5	Feed production	43
1.6.6	Feeding systems	44
1.6.7	Control	45
1.6.8	Summary	46

2 TRANSPORT AND PRE-SLAUGHTER TREATMENT

49

General	50
Producers	50
Haulier Agreements	50
Haulier License	50
Journey distances	51
Control	51
Summary	51
	Producers Haulier Agreements Haulier License Journey distances Control

2.2	Collection	52
2.2.1	Legislation and industry agreements	52
2.2.2	Supplier number marking	52
2.2.3	Collection systems	52
2.2.4	Disease prevention	53
2.2.5	Control	53
2.2.6	Summary	53

2.3	Transport and lairaging	54
2.3.1	Legislation and industry agreements	54
2.3.2	Delivery registration	54
2.3.3	Transport	54
2.3.4	Group delivery	55
2.3.5	Lairaging	56
2.3.6	Control	57
2.3.7	Summary	58

2.4	Stunning	59
2.4.1	Legislation and industry agreements	59
2.4.2	Stunning	59
2.4.3	Monitoring and control	59
2.4.4	Summary	60

3 SLAUGHTER

3.1	Background	64
3.1.1	Slaughter process	64
3.1.2	Control	64
3.1.3	Summary	65

63

3.2	Hygiene and microbiology	66
3.2.1	Legislation and industry agreements	66
3.2.2	Hygiene and microbiology	66
3.2.3	Company self-audit procedures	66
3.2.4	Official control with self-audit	69
3.2.5	Summary	69
-		

3.3	Employee training and motivation	70
3.3.1	Legislation and industry agreements	70
3.3.2	Danish Meat Trade College	70
3.3.3	Hygiene training for employees	70
3.3.4	Summary	70

3.4	Sticking, bleeding and blood collection	71
3.4.1	Legislation and industry agreements	71
3.4.2	Sticking	71
3.4.3	Bleeding and blood collection	72
3.4.4	Control	72
3.4.5	Summary	72

3.5Carcass treatment733.5.1Legislation and industry agreements733.5.2Processes733.5.3Monitoring and control753.5.4Summary75

3.6	Removal of intestines and organs	76
3.6.1	Legislation and industry agreements	76
3.6.2	Removal of intestines and organs	76
3.6.3	Automated operation using slaughter robots	78
3.6.4	Control	78
3.6.5	Summary	79

3.7	Carcass splitting	80
3.7.1	Legislation and industry agreements	80
3.7.2	Methods	80
3.7.3	Control	80
3.7.4	Summary	80

3.8 Post slaughter inspection

	(official veterinary inspection)	81
3.8.1	Legislation and industry agreements	81
3.8.2	Detailed inspection	81
3.8.3	Visual control	82
3.8.4	Summary	82

83
83
83
83
83
-

3.10	Weighing, grading and health marking	84
3.10.1	Legislation and industry agreements	84
3.10.2	Weighing	84
3.10.3	Grading	84
3.10.4	Marking	85
3.10.5	Salmonella screening	85

3.10.6	Payment	86
3.10.7	Control	86
3.10.8	Summary	86

3.11	Chilling	87
3.11.1	Legislation and industry agreements	87
3.11.2	Chilling and equalisation	87
3.11.3	Equalisation	88
3.11.4	Control	88
3.11.5	Summary	88

4 CUTTING AND BONING

4.2

 4.1
 System
 92

 4.1.1
 Cutting rooms
 92

 4.1.2
 Foreign bodies
 92

 4.1.3
 Food safety
 93

Cutting

4.2.1	Legislation and industry agreements	94
4.2.2	Sorting	94
4.2.3	Primal cutting	94
4.2.4	Dispatch	96
4.2.5	Control	96
4.2.6	Summary	97

4.3	Boning	98
4.3.1	Legislation and industry agreements	98
4.3.2	Boning process	98
4.3.3	Re-inspection	99
4.3.4	Control	99
4.3.5	Summary	100

91

94

Packing and marking	101
Legislation and industry agreements	101
Packing	101
Identification	102
Control	103
Summary	103
	Legislation and industry agreements Packing Identification Control

4.5	Freezing down and dispatch	104
4.5.1	Freezing Down	104
4.5.2	Dispatch	104
4.5.3	Control	105
4.5.4	Summary	105

5 CROSS FUNCTIONAL CONTROLS

5.1	Food safety	109
5.1.1	Chemical risks: residues	109
5.1.2	Monitoring of residues	110
5.1.3	Physical risks	112
5.1.4	Biological risks	112
5.1.5	Risk management	113
5.1.6	Summary	114

5.2 Salmonella action plan for pigs and pig meat 116

5.2.1	Legislation and industry agreements	116
5.2.2	Zoonoses	116
5.2.3	The Salmonella surveillance programme	116
5.2.4	Prevention of Salmonella problems in herds	116
5.2.5	Prevention of Salmonella at the abattoir	117
5.2.6	Monitoring of breeding and multiplying herds	118
5.2.7	Monitoring of production herds	118
5.2.8	Determination of Salmonella level	119
5.2.9	Salmonella status for all pig herds	119

5.2.10	Control	121
5.2.11	Summary	121

5.3	Influence on meat quality	122
5.3.1	Meat quality traits	123
5.3.2	Summary	125

5.4 Quality management and control of the

	slaughter processes	126
5.4.1	Legislation and industry agreements	126
5.4.2	Process control	126
5.4.3	Verification	127
5.4.4	Summary	127

5.5 Traceability 128

5.5.1	CHR Identification	128
5.5.2	Marking, registration and documentation	128
5.5.3	Traceability	131
5.5.4	Application of the system in practice	132
5.5.5	Tracing to the herd of origin	133

Appendices

107

134

Introduction

This document describes the systems which form the basis of Danish pork production. It is intended for buyers of Danish pork, bacon and pig meat products and others with an interest in Danish pig meat production.

Danish pork and bacon products are known and enjoyed the world over. This position has been achieved by years of dedication in all sectors of the Danish industry, in many diverse fields.

We believe that a fundamental reason behind this success has been a long-term commitment to setting ourselves the highest standards, aiming to win and retain the loyalty of ever more demanding customers and their consumers.

Major investment in research and development over many years has ensured the introduction of innovative processes and products in our industry. This has also enabled us to maintain a pioneering role in the production of safe food and, at the same time, remain a competitive supplier to many international markets.

Consideration for our animals and the environmental impact of our production systems are essential elements in Danish pig production, and we are ready to assume responsibility for on-going improvements within these areas.

We recognise the major challenges ahead and are confident that our continuing commitment to setting the highest standards will assist us in meeting the requirements of our marketplace.

The document describes the standard processes of Danish pig production from pig breeding to packing of the finished goods. Each section gives a description of processes, control procedures and responsibilities. In addition, there is a description of cross functional controls in place across the production chain. This document represents the baseline for performance throughout the production chain, but there are instances where our pig producers, abattoirs and cutting plants operate to higher standards than those described here.

It is hoped that this document will contribute to a better understanding of the Danish pig industry and its goals, and we welcome your comments and feedback.

Copenhagen, 2021

Karsten Bruun Rasmussen (kbr@lf.dk)

General Manager The Danish Agriculture & Food Council

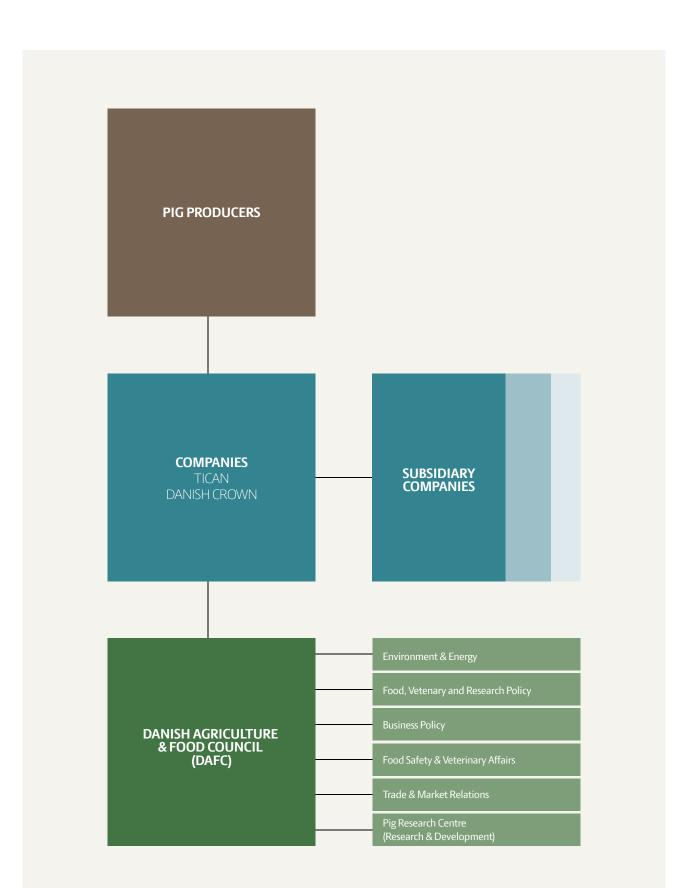
The Danish Pig Meat Industry Danish Agriculture & Food Council (Landbrug & Fødevarer f.m.b.a)

As an organisation comprising farmers and the food industry, the Danish Agriculture & Food Council (DAFC) represents the entire agriculture and food chain from farm to fork.


Danish Agriculture & Food Council has activities within a wide range of business areas, including business policy, environment, energy, research, innovation, food and veterinary affairs, nutrition, trade and market relations.


Research and Development within the area of primary production is undertaken by SEGES, which is a part of Danish Agriculture & Food Council. The work of SEGES is described in Section 1.1.3.

The Danish Meat Research Institute, DMRI, is Denmark's largest research and innovation centre for animal-based food products. DMRI is part of the Danish Technological Institute, which is Denmark's largest consultancy within food products, food innovation and technology. DMRI has for many years had a close cooperation with the Danish pigmeat industry on research and development within all areas of pork production.









Primary

Chapter 1 covers primary production, i.e. breeding and production of finishing pigs. It describes the structure of Danish pig production, training of personnel, dissemination of information and the pig production process. The Danish breeding programme is then outlined as well as the basis for determining breeding objectives. The important issues of animal health and welfare are described separately followed by a section on the production environment and feed production.

1.1 Structure

Within the Danish pig industry, the pig producers themselves own and control many of its key areas and activities:

- Pig breeding programme, DanBred
- Research and development
- Pig advisory services
- Co-operative companies
- Marketing of Danish pig meat.

The industry is therefore able to develop an integrated production chain and react to customer demands. Common breeding objectives are laid down to make optimum use of the breeding potential and also improve meat quality.

Extensive research and development programmes coupled with professionally managed production systems and feeding strategies ensure a coherent and balanced approach to the sometimes-conflicting requirements in the following key areas:

- Meat quality
- Animal health
- Animal welfare
- Environmental impact
- Food safety.

Much of the research and development activity within the industry is undertaken in collaboration with government research institutes. The results are disseminated through the industry's advisory system for pig producers and the training programmes for new entrants to the farming industry.

The close contact between pig breeder, pig producer and the slaughterhouse company facilitated by DAFC makes it possible to adapt production systems and methods at each stage of the pig meat chain.

While the industry itself has a major role in research and development and defining future strategies, the Danish authorities also have a key responsibility in their control of the production process and ensuring that all legal requirements are met.

The DANISH Product Standard summarises the requirements governing Danish pig production and documents quality assurance in primary production. The standard has been implemented by all pig producers and is audited by independent bodies in accordance with the internationally recognised standard ISO 17065.

1.1.1 Production cycle

The pig production cycle typically involves a system based on the following stages (see Figure 1):

- Service
- Gestation
- Farrowing
- Weaning
- Finishing.

Service

The service unit is designed to house the number of sows that are weaned as a group and may have additional space to allow them to remain there for four weeks after service. There is also an area for boars. The proportion of pens for sows and boars depends on whether the herd uses natural service or artificial insemination (AI). This area also houses gilts, which replace any older sows sent for slaughter.

The service units have traditionally been designed with sow stalls, but these have now been replaced by loose housing systems.

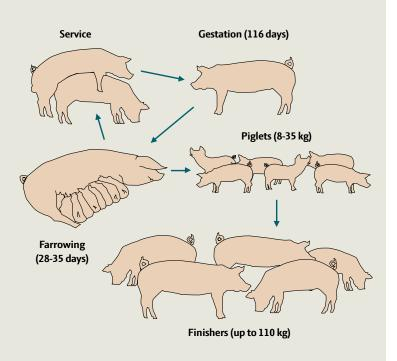


Figure 1: The pig production cycle. Service, Gestation (116 days), Farrowing/ piglets (28-35 days), Weaners (8 -35kg), Finishers (up to 110kg).

Gestation

Immediately after service or following a period of four weeks, sows enter the gestation unit where they remain until one week before farrowing. In the gestation unit, all sows are kept in group systems. Danish loose-housing systems are typically designed with free access feeding stalls available to the sows or feed provided by an electronic sow feeding system.

Farrowing

The farrowing unit is based on specially designed pens, which ensure that newly born piglets are not crushed. The sows enter the unit around one week before farrowing and remain there until weaning. The time of weaning may vary but in Danish herds this is typically four to five weeks after the birth of the piglets. At weaning the sows re-enter the service area and the piglets are transferred to the weaning unit.

Weaning

The weaning unit is designed to optimise the various needs of the piglets regarding feed, climate and general environment. The normal procedure is to group pigs of similar age, so that the climate can be adjusted to their needs. The weaners remain here until they weigh 25-30kg, after which the whole batch of pigs is transferred to the finishing unit.

Finishing

The pigs remain in the finishing unit until they reach a weight of around 110 kg, after which they are dispatched for slaughter.

1.1.2 Production infrastructure

AI: Artificial Insemination - semen is purchased from a boar station or an AI station.

SPF: Many producers use specific pathogen-free (SPF) pigs. SPF represents the highest health level in Danish pig herds. SPF pigs are declared free from pleuropneumonia, mycoplasma, atrophic rhinitis, lice, mange, dysentery and PRRS. These diseases directly affect pig health but have no implications for meat quality or for human health.

The health status of all herds is determined by the presence or absence of any of the diseases above. The health status of all herds can be found at **www.spfsus.dk**

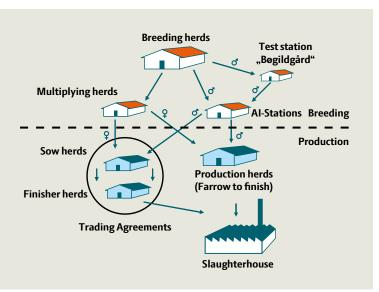


Figure 2: The structure of Danish pig meat production.

The overall structure of the Danish pig industry is shown in Figure 2.

Breeding and multiplying herds

The major objective of the Danish pig breeding system is the improvement of the genetic properties of the three pig breeds Landrace, Yorkshire, and Duroc. The breeding goals are set by the Danish Pig Research Centre, which is a part of DAFC. Meat quality is an important consideration in the programme.

The breeding work is carried out in around 25 special herds with 16,000 purebred sows. These results are then carried forward to around 165 multiplying herds, with approximately 70,000 sows producing and selling cross-bred gilts. In addition, the breeding traits are disseminated through 12 Danish AI stations (owned by two AI companies) and 31 AI stations outside Denmark.

DanBred is the leading producer of breeding stock and accounts for more than 95% of the breeding animals produced in Denmark. On a global scale, DanBred sells 1.2 million cross-bred females and more than 8 million doses of semen annually. In contrast to other pig producing countries, home production of breeding animals in Danish pig herds covers around 50% of requirements. This procedure has been developed to keep the herds as closed as possible for health reasons.

All Danish DanBred breeding and multiplying herds carry a health declaration and 97% of them are affiliated to the Danish SPF system which has been established since 1971. SPF pigs are free of production diseases such as pleuropneumonia, mycoplasma, atrophic rhinitis, dysentery, mange, lice and PRRS. As a minimum, all DanBred herds must be declared free of dysentery, mange and lice and have a known PRRS and Salmonella status. All Danish herds are examined at least once a month by a veterinary surgeon.

Production of finishing pigs

The production of pigs in Denmark usually takes place in one of the following types of production systems:

- Herds producing pigs from birth to delivery for slaughter (integrated production)
- Herds producing and selling weaners (sow herds)
- Herds producing finishing pigs (from bought-in weaners).

Almost half the pig farms in Denmark are operated as integrated productions. The remaining herds are divided into sow herds, specialized weaner herds and finishing herds. Regarding sow herds and integrated production, the pigs' genetic qualities are improved through the purchase of breeding stock or the purchase of semen from a Danish AI station or a combination of both. Many pig producers own both sow herds and finishing herds, while the majority of weaners are traded between weaner and pig producers.

Trading agreements

Around 90% of all trade in weaners in Denmark takes place through so-called trading agreements with fixed delivery contracts between a finishing herd and up to 3 suppliers of weaners. As well as price, the contract usually specifies health status and genetic properties (breed combination). By receiving weaners from one or a few known suppliers of piglets, the pig producer safeguards his herd against introduction of disease.

The remaining 10% of the weaners are traded in a "pool" system where the recipient receives piglets from several producers. The piglets' health status is also identified in this system.

In both types of delivery arrangements, the transaction is accompanied by documentation, which ensures that the supplier of piglets is always known to the recipient, and it is not possible to receive pigs of unknown origin.

Multisite systems

Traditionally, the production of piglets and finishers has been carried out in the same complex of buildings. The control of

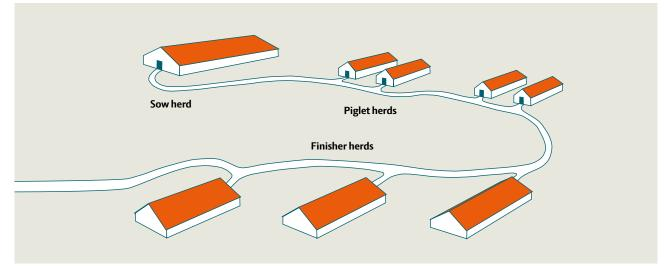


Figure 3: Multisite system.

disease has however become increasingly important. Farrowto-finish herds are now being designed with sectioned compartments so that an entire unit may be filled and emptied at one time. This allows the cleaning and disinfection of the unit before the introduction of a new batch of pigs.

New housing facilities are built with segregated units. The aim is to ensure that sows and finishers are housed at individual production sites, located at a distance to ensure a one-way flow of pigs and avoid movement of personnel between the various units as much as possible. Many producers now run their production of piglets and finishers in entirely separate facilities. Consequently, the risk of disease being transmitted from larger to smaller pigs is reduced significantly.

1.1.3 Research, development and product testing

Pig producers need access to the best possible research information to assist their management decision making. The Danish industry has made major investments in research and development over many years. In combination with government funded research, this investment has kept Danish pig producers at the leading edge of professional pig production with major importance attached to both the environment and animal welfare.

The pig industry has centralised its research programmes to the benefit of all pig producers and individual research establishments also co-operate closely to make maximum use of the resources available.

SEGES is a research body under the Danish Agriculture & Food Council. SEGES is responsible for research and development in the area of primary pig production as well as the dissemination of acquired knowledge. In addition, it is responsible for the management and operation of the Danish breeding system, DanBred. The objective is to improve quality, increase productivity and efficiency within pig production. The main research areas are:

- Nutrition
- Reproduction
- Environment
- Production systems
- Animal welfare
- Health issues
- Zoonoses
- Breeding (management of the Danish breeding system)
- Development, information and advisory tools.

The Danish Applied Pig Research Programme (DAPR) is

the main research activity, which takes place in commercial herds. Around 100 herds are continually involved in testing activities, which primarily relate to nutrition, reproduction, production systems, the environment, animal welfare and animal health issues. This research is conducted in close collaboration with the local Pig Advisory Service (part of SEGES) to ensure that the results are immediately available to producers on the ground.

SEGES website

All pig research results are stored on the dedicated website (**www.seges.dk**) to enable easy access to relevant information.

1.1.4 Training

Training to be a professional farmer is a vocational education which alternates between formal study and practical training. The training programme begins either with a foundation course at a technical college or practical experience. Training to be a farmer takes 3 years and 8 months. As a further stage in the training programme, there are opportunities for management training. This comprises three steps:

- Production Manager
- Managing an Agri-Business
- Agricultural Economist.

1.1.5 Advisory Service

Pig Advisory Centres:

Danish pig producers are organised in local farmers' associations, which jointly operate under the Danish Agriculture & Food Council. Each local association has a special advisory service offering consultancy service.

Denmark has a well-developed advisory system with regard to pig production having advisory centres across the country with pig specialists offering a full consultancy service for producers. The consultants are able to give independent and objective advice as they are employed and managed by local pig production committees, which consist of pig producers and are organised under the auspices of the Danish Agriculture & Food Council.

Around half of Denmark's pig producers use the service at least four times annually to help with production recording and many others use the service for guidance on new investments, in relation to welfare and environmental matters.

The task of these advisers is to offer pig producers general consultancy on production systems, housing design, animal welfare and health as well as feeding regimes. In addition, they have a role in training producers and acting in a "troubleshooting" capacity on technical issues.



Farmers in Denmark have access to a comprehensive Advisory Service, with 16 regional offices throughout the country. 85 specialist pig consultants are employed to give independent advice to producers.

1.1.6 Control

Within the Danish breeding system, the industry itself supervises production and health data, animal welfare and related matters. In addition, all producers are subject to extensive control by the Danish authorities.

Local authorities must ensure that the rules regarding the size and type of production are observed. The Danish Veterinary and Food Administration employs a team of local officers, who ensure that production complies with Danish legislation on animal welfare (including self-audit requirements). The Danish Veterinary and Food Administration also manage the programme for surveillance of residues in meat.

The Danish Veterinary and Food Administration is responsible for the control of feedstuffs as well as the approval and control of slurry disposal contracts.

1.1.7 Summary

In Denmark, it is compulsory to have an agricultural education to run livestock production. This education ensures that farmers are fully competent to manage a working farm unit.

These training programmes also ensure that Danish farmers are fully conversant with modern farming methods and techniques.

SEGES is a quite unique organisation and ensures that impartial and objective advice is available to all producers.

The collaboration with SEGES ensures that any necessary actions can be quickly implemented, and problems resolved immediately, which is critical, for example, in the case of disease prevention measures.

1.2 Breeding programme

1.2.1 The Danish pig breeding programme

Home testing:

In the breeding herds, all boars and gilts are tested by recording daily gain and lean meat percentage. The conformation of the carcass is also assessed.

The nucleus breeding and muliplier herds in the DanBred programme must adhere to a special contract determined by DanBred. All performance data is recorded in a central Pig Breeding Database.

There are fixed requirements for the size of the herds. Landrace and Yorkshire herds must produce at least 300 and Duroc herds at least 200 purebred litters per year. No individual breeder may own more than 10% of a particular nucleus population of the Landrace, Yorkshire and Duroc breeds. The largest herds in the breeding programme produce pigs of all three breeds.

The reason for stipulating a minimum size of individual herds is that on-farm testing in a larger herd is much more efficient.

The upper limit in size of herd is to ensure that no individual breeder has a dominant position within the overall programme and to avoid any health risks associated with having too many animals on a single farm, or a large proportion of a nucleus on a single farm or within a single ownership.

All herds in the DanBred programme must have a health declaration and each herd is examined once a month by a veterinarian.

1.2.2 Performance

Heterosis effect:

When two pig breeds are crossed, a "heterosis effect" is obtained, meaning that the offspring's performance is better than the average of the parents' performance.

Three breeds are used in the Danish pig breeding programme. Landrace and Yorkshire are used as female lines and Duroc is used as a male line.


In the programme, the breeds have the following abbreviations: L = Landrace, Y = Yorkshire, D = Duroc. When using abbreviations for crossbreeds, the boar is always mentioned first. For example: the abbreviation LY signifies the offspring of a Landrace boar and a Yorkshire sow and L(YL) means the offspring of a Landrace boar and a YL sow.

Landrace (L)

Landrace, one of the female lines in the DanBred crossbreeding programme, is known for its good carcass and meat quality and for being a robust pig with strong legs. Owing to its high fertility, the Landrace is used with the Yorkshire for breeding LY and YL gilts, which are the best cross-bred sows for the production of finishers.

Danish Yorkshire (Y)

Yorkshire, the other female line in the DanBred breeding programme, has a high meat percentage, high daily gain, high feed efficiency and good meat quality. Fertility and mothering characteristics are excellent. Along with the Landrace, the Yorkshire provides the best cross-bred sows for the production of finishers.



The three Danish pig breeds are Landrace, Yorkshire and Duroc.

Danish Duroc (D)

DanBred Duroc originates from the USA and Canada from where it was imported in the late 1970s and used for crossbreeding programmes. Duroc boars are used in the production of the majority of Danish slaughter pigs today.

DanBred has the largest breeding population of Duroc pigs in Europe. DanBred Duroc produces large litters and rapidly growing finishing pigs with high feed efficiency and lean meat percentage. An additional benefit is the production of carcass with good meat and eating quality.

1.2.3 Crossbreeds

Nucleus, nucleus herds:

Health considerations have led some pig producers to produce their own breeding animals, instead of purchasing them from outside. This takes place in a nucleus herd, where genetic improvement is ensured through the purchase of semen.

By crossing LY/YL female animals with Duroc boars, producers obtain a full "heterosis effect" of improved meat quality and optimum production results.

DanAvl D boars

Strong legs and hooves Good libido High lean meat percentage Good meat quality

DanAvl LY/YL sows

Good fertility Good underline Good longevity Easy handling

1.2.4 Breeding objectives

Litter size:

LP5 (live piglets per litter at day 5) express the extent to which the breeding animals' genes are expected to influence the number of live pigs per litter at day 5. LP5 is only included in the breeding objective for the Landrace and Yorkshire breeds.

Feed conversion:

The objective is expressed as a reduction in the pig's feed consumption per kg daily gain. The unit is FEsv/kg growth with 1 FEsv=7.72 MJ (FEsv stands for Scandinavian Feed Unit per pig).

The breeding objectives are a general expression of all the genetic properties for which improvement is sought. These objectives also take into account economic considerations for both the producer and the slaughterhouse. The overall objective is to produce high quality pork at the lowest possible cost, to ensure the competitiveness of Danish pork on world markets.

SEGES determines the breeding objectives for the three breeds in the Danish pig breeding programme. This process involves representation from Commercial producers as well as from the slaughterhouse companies.

The chosen traits must meet a number of requirements:

- Heritability
- Quantification, (either directly or indirectly)
- Significance in terms of productivity
- Economic value.

The breeding goals vary between male and female lines.

1.2.5 Quality traits

PSE:

PSE is an abbreviation for Pale Soft Exudative. PSE meat is light, soft and exudative. PSE appears in pork when the animals have a single or double strand of the halothane gene and if they are stressed at the time of slaughter and a particularly rapid pH drop in the muscles occurs. PSE meat is unsuitable for most forms of processing. The halothane gene is no longer found in Danish breeding stock.

pH value:

pH in pork expresses the acidity of the liquid which constitutes most of the muscles. The pH value falls approx. 24 hours after slaughter as a result of the muscles' transformation of glycogen to lactic acid. pH is of significance to the water holding capacity of the meat.

The breeding objective is primarily concerned with lean meat percentage and absence of PSE. Previous problems with pH and PSE have been solved by removing the Halothane and RN alleles from the DanBred nucleus populations.

Lean meat percentage

The lean meat percentage in Danish pigs has now reached a level of around 60%, which the industry considers ideal. Consequently, lean meat accounts for a relatively small part of the present breeding goal. However, it continues to be a necessary part of the breeding objective in order to maintain it at its present level. This is partly due to increasing slaughter weights as well as other traits of the breeding objective, which may have a negative influence on lean meat percentage.

Water holding capacity/PSE

With regard to PSE, the objective is to ensure that its frequency does not exceed 2% in the loin and 4% in the ham. PSE is an undesirable trait in all types of meat and the requirements for PSE frequency in loins and hams are currently being achieved.

The presence of PSE after slaughter is very closely related to the halothane gene.

PSE problems can be solved by removing the halothane allele from the nucleus populations as is the case in the DanBred populations.

pН

The pH level is about 5.5 in loin and 5.6 in ham.

Research indicates that since the RN and Halothane alleles have been eliminated from the Danish breeds, pH no longer influences production yield, which is why pH is no longer a trait in the breeding objective.

1.2.6 Production traits

A number of traits in the breeding objective are important for both productivity and economy of commercial pig production. In particular if they affect feed conversion, conformation, daily gain, litter size and longevity

Feed conversion and daily weight gain

Because feed conversion and daily gain have a significant effect on the economics of production, great emphasis is placed on these two traits. Improving feed conversion also has a positive effect on the overall level of CO₂ emissions.

Conformation

Good conformation is defined by correct position of the legs and normal build. Good conformation, therefore, ensures the animal's future welfare and longevity.

Longevity

Longevity is included in the breeding objective for DanBred Landrace and Yorkshire. Using results from multiplier herds, a breeding value for longevity up to the second litter has been established. The criteria for 'longevity' do not just include leg strength but also other factors which influence the selection process in the herd. For example, disease and reproduction problems and factors such as temperament may affect the selection process

A consequence of introducing longevity as a breeding trait is to reduce the significance of the conformation trait in the Landrace and Yorkshire breeds, but nevertheless it still provides a useful and early source of information.

Litter size (LG5, Live pigs per sow 5 days after farrowing)

Since litter size became part of the breeding objective in 1992, genetics have increased litter sizes by more than 6 piglets per litter on average. In 2004, the breeding goal was changed from the number of born pigs to the number of live piglets five days after farrowing (LP5) in order to take early survival of the piglets into account.

LP5 is thus a combination of litter size at birth and piglet survival in the first days after birth. Since LP5 was introduced as a breeding goal, the mortality rate in Danish breeding and multiplier herds has declined by more than 25%.

1.2.7 Selection Index

A selection index is the performance of the offspring of a breeding animal. The selection index is used to select animals for future generations.

Genomic selection

Since 2010, genomic selection has been implemented within Danish pig breeding. By using DNA testing, genomic selection is a means whereby a more accurate estimate of the breeding index can be obtained. Genomic selection is now a routine part of breeding work for all three breeds and this technique has increased genetic improvements by 20-25%.

Breeding index

Within each breed, the average index of the nucleus sows is always 100. The higher the index of a breeding animal, the higher the value of the animal is in terms of productivity. The breeding indexes of all animals in the Danish breeding system are updated weekly. There is an annual improvement in breeding progress of between eight and fourteen index points. Every year, a similar point deduction must be made from the index level for each breeding animal from that fixed on the day of purchase. Thus, for a boar purchased in 2015 with an index of 100, this means that in 2020, it has an expected index of around 45. This factor encourages producers to renew their breeding stock on a more regular basis.

Apart from the Selection Index, breeding values are also published for each trait. A producer may therefore choose animals and semen with the best sub-index for the traits he/she is aiming mostly to improve in his/her herd.

1.2.8 Performance testing

To obtain information about traits for each animal, extensive recording and performance testing of all breeding pigs is carried out. All litters born by Landrace and Yorkshire sows in nucleus breeding and multiplier herds are recorded, making a total of more than 125,000 litters annually. All litters born since 1985 are included in the weekly index calculation, which enables an accurate assessment of the fertility of individuals in the breeding population.

Testing comprises an assessment of conformation and build as well as daily gain and meat content. This occurs both in the breeding herds where it is known as on-farm testing and comprises close to 100,000 animals per year. At the test station Bøgildgård a further 5,000 boars are tested annually.

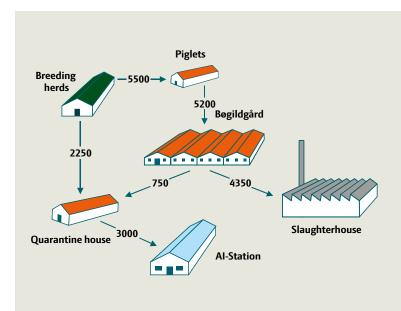


Figure 4: Testing of boars at Bøgildgård.

1.2.9 Traceability

All breeding animals are tagged with a unique ID Number to enable identification of the individual animal.

Earmarking and recording of animals

Within the first 24 hours after birth, all animals in the nucleus breeding and multiplier herds are ear notched with an identification number containing a link to the mother's ID. This data and on-going registration of current data for the nucleus breeding and multiplier herds are reported to the central breeding database.

Replacement of breeding animals

Replacement of breeding animals in both nucleus and multiplier herds is recorded by the herd owner, who reports the entry and slaughter of breeding animals in the previous month to SEGES. This information is entered into the central breeding database and is checked for errors and omissions. In addition, summary reports are prepared and used for the control of breeding animals present in the herd.

Mating lists and farrowing records

Matings in nucleus breeding and multiplier herds are reported to the breeding office within 14 days. The record comprises information on farrowing with service date, farrowing date, number of piglets born and the number of live pigs on day 5.

1.2.10 Control of the breeding system

The breeding office checks the data submitted for errors and omissions by cross-checking with the central breeding database. Checks are made, for example, as to whether the names and ID Numbers of the parents correspond. The farrowing date is compared with the date of service. The pedigree of an animal has a significant impact on genetic improvement as performance information about related animals from several generations is included in the calculation of breeding values for any individual. Since the resulting selection index forms the basis for the selection, it is important that all parent data are correct.

In addition, a regular assessment is made of how well the genetic improvement is passed on to the commercial level.

1.2.11 Summary

All nucleus animals in DanBred are free from the halothane gene. It is of vital importance to the quality of Danish pork that the halothane allele – and thus PSE occurrence – is not present.

As regards lean meat percentage and litter size, improvement has been significant. Daily gain and feed conversion are influenced by breed and production environment. This means that, on average, production herds are only capable of obtaining about 80-90% of the genetic improvement made in breeding herds.

Genetic improvement can be stated in production data or expressed in financial terms. From an economic point of view, this improvement represents an increase in the contribution margin of normally around DKK 10.00 per annum for an (D) (LY) finisher.

Breeding stock from DanBred is frequently compared with females from other breeding companies and with conclusive results. The DanBred breeding programme has not only achieved an improvement in genetic properties but has succeeded in improving meat quality as well as realising an improved return for producers.

1.3 Welfare

1.3.1 Legislation and industry agreements

Legislation on animal welfare requires that all farm animals, including pigs, must be properly housed and tended.

Regulations lay down provisions for:

- Area requirements for loose sows during pregnancy
- Flooring requirements for loose sows and gilts during pregnancy
- Access to straw or other high-fibre feed or material for all sows and gilts
- Continuous access to manipulable materials for all piglets and finishers.
- Sick pens in housing units
- Keeping pigs outdoors
- Tail docking and teeth grinding
- Castration of male piglets including anaesthesia and pain relief

Danish Product Standard has specific requirements regarding animal welfare, which is independently audited and certified according to ISO 17065.

Furthermore, animal welfare is inspected and controlled by the Danish authorities.

1.3.2 Pig housing

Pig housing must be designed to meet the demands of rearing livestock with due regard to animal health and welfare. Any equipment used should not harm the animals in any way and should be easy to clean and maintain.

Animal welfare legislation specifies that the design of areas for housing of animals must accommodate the needs of animals, and ensure they have the necessary freedom of movement during intake of feed and water and when resting. In addition, animals must be protected against wind and weather according to need.



In all housing units a showering system must be installed for all categories of pigs over 20 kg, including pregnant sows. This helps the animals regulate their body temperature during warm weather.

For all housing units a showering system must be installed in the pens for pigs over 20kg to help the animals regulate their body temperature in warm weather.

Housing units must have an adequate number of sick pens, and there should always be a free area available for immediate use. For sow stalls, the total number of sick pens must account for at least 2.5% of the total number of spaces for loose-housed pregnant sows.

Space requirements

Pig housing must be designed in such a way to ensure that every animal may get up and lie down and rest without difficulty.

Space requirements for various weight categories of pigs		
Weight interval, kg	Space requirement, m ²	
<10	0.15	
10-20	0.20	
20-30	0.30	
30-50	0.40	
50-85	0.55	
85-110	0.65	
>110	1.00	



All pig units must have sufficient number of special pens, where any sick or injured pigs may be moved immediately to obtain special treatment and care.

They must also have access to a clean lying area and be able to see other pigs. There are also space requirements relating to the weight of the pigs.

Equipment and materials

Any materials or equipment used must not be capable of injuring the pigs and must be able to be cleaned and disinfected with ease. The Danish Applied Pig Research Programme therefore tests all new equipment in order to draw up guidelines for its use.

Flooring

Flooring must be neither slippery nor uneven, thus reducing the risk of the pigs being injured. It must be designed to ensure the comfort and safety of the animals, and the material used must provide an even and stable surface appropriate to the weight of the pigs. The lying area must be comfortable, clean and adequately drained and if bedding is used, it must be clean and dry and safe for the animals.

Within housing for weaners, sows and finishers one-third of the minimum area requirements must be solid or drained or a combination of both. For pens used for weaners only, the requirement applies to half the flooring.

Water supply

Pigs of more than 2 weeks age must have access to fresh water.

Equipment for feeding and watering must be designed, manufactured, located and maintained to ensure no possible risk of contamination of feed and water supplies. In most systems, water is available ad libitum, and the animal can drink to meet its specific needs.

Ventilation

Room temperature, air circulation and dust may affect the well-being of the pigs. Therefore, the air exchange rate must be adjusted so that the ventilation system removes excess heat, moisture and dust particles.

An emergency ventilation and alarm system must be installed in all housing with mechanical ventilation. The alarm system must be equipped with a local siren or be connected to a control centre.

The Danish pig industry has a dedicated team to advice producers on indoor production environment. Technicians have been specially trained to analyse the environment and pig producers can use this service to identify any shortcomings in their production systems.

Lighting

Pigs must not be kept in darkness for indefinite periods. There must be natural or artificial lighting equivalent to 40 watts, for a minimum period of 8 hours. Most pig housing is equipped with both artificial lighting and natural light through windows.

Straw

Loose housed pregnant sows and gilts must have access to straw or other high fibre feed or material. Straw is used in 'twoclimate' units for piglets and finishing pens, when the animals are transferred to them initially.

The amount of straw must satisfy the pig's natural rooting instincts while taking account of hygiene and environment in the current housing units.

Manipulable Materials

All housing and all animal groups must have permanent access to an adequate amount of straw or other materials to meet the need for manipulable and rooting material. Such material




Temperature, air circulation and absence of dust are important factors contributing to the well-being of the pigs. Therefore, the air exchange rate must be maintained to enable the ventilation system to remove excess heat, moisture and dust particles.

may be straw, hay, wood, wood chippings or compost, which do not pose any animal health problems. Rope made from natural materials may also be used.

Cleaning

For hygienic reasons, particularly relating to control of Salmonella, weaning and finishing units are built with partly closed pen walls, to avoid direct contact between the different categories of pigs. This system makes it possible to clean and disinfect the individual unit regularly.

'All in - all out' (AI-AO) production systems have been widely adopted in Denmark. The purpose of AI-AO management is to ensure that any disease outbreak in one group of animals is not transmitted to the next group within a housing unit. A thorough process of cleaning and disinfection is carried out prior to the arrival of new animals. A range of special materials has been developed for this purpose.



A system for group housing of pregnant sows must be used (apart from the first four weeks after service).

1.3.3 Housing of sows and gilts

No later than four weeks after service and up to seven days before expected farrowing, sows and gilts must be kept in loose-housing systems in larger or smaller groups. They may be kept in stalls up to four weeks after service. The stalls must be designed so that each pig is able to lie, rest and rise without difficulty.

At least 1.3 m² per sow and 0.95 m² per gilt of the floor space must be solid or drained (or a combination of both) and have straw available (hay, wood chippings or similar). The space requirements depend on the group size and the number of gilts.

All tethering of sows was banned from 1st January 2006.

For sow units showering systems or similar must be available to allow sows to regulate their body temperature.

In the week leading up to farrowing, the sows and gilts must be provided with suitable nesting material, unless the technical requirements of the slurry system installed make this impracticable.

1.3.4 Management

Animal welfare legislation provides that:

- Animals must be treated properly and safeguarded in the best possible way against pain, disease, fear, permanent injury and discomfort
- The person managing the animals is responsible for their care and considerate treatment, including adequate provision of feed and water, and must have due regard for their physiological and behavioural needs.

This means that all pigs in Denmark must be fed and inspected at least daily. Sick and injured pigs must receive immediate



Close co-operation between the authorities and the industry, together with a good information network, ensures that all new legislation is swiftly implemented at farm level.

attention and should be moved to a special hospital pen. There must be an adequate number of hospital pens and always at least one ready for use. If a pig remains sick for a prolonged period, the animal should be put down or a veterinarian consulted.

In Denmark, pigs are usually weaned at 28 days at the earliest, but may be weaned at 21 days, if they are moved into special housing units that are cleaned and disinfected before arrival of each batch. These units must be separated from sow units in order to minimise risk of disease spread.

Tail docking/Teeth Grinding/Castration

Tail docking and grinding of teeth are not allowed on a routine basis. These practices may only be carried out if there is clear evidence of injury to the sows or other pigs.

Piglets may be tail docked if there is evidence of tail injuries at the farm. If tail docking is done, this must be done within the first 2-4 days and a maximum of half of the tail may be cut away. Prior to starting tail docking, there shall be documentation of the need for doing this. In addition, there must be a risk assessment, as well as an action plan for remedying conditions that have led to or may lead to tail biting and finally a plan for gradual cessation of tail docking at the farm,

Tooth grinding must take place within the first four days of birth. In practice, if carried out, it normally takes place within the first 24 hours of birth out of consideration for the sow's welfare. It must be carried out by veterinarian or specially trained personnel. Tooth clipping is not permitted.

Castration of piglets shall be performed with local anesthesia and pain relief within the first week of life of the pig. Persons performing local anesthesia must have completed an officially approved course in local anesthesia of piglets.

1.3.5 Development of production and housing systems

Research into development of new housing systems is carried out both by government agencies and by the industry itself. Development work is properly co-ordinated between various institutes and organisations, which mean that several groups of researchers may be involved in the same projects. This approach ensures that all possible factors are taken into account and that results can be quickly communicated and implemented on the ground. Research and development focus on key issues identified by the Ethical Council for Animals but is also influenced by public debate and market demands.

The main objective of research and development activities is to improve the levels of welfare and health in existing systems as well as development of new systems.

The main areas for current research and development activity are:

- Loose housing systems for pregnant sows
- Loose housing systems for lactating sows
- Design of pens for weaners and finishing pigs
- Rooting material for weaners and finishers
- Prevention of tail biting
- Use of hospital pens
- External environment.

The research programme is carried out in collaboration with research establishments such as the Faculty of Agricultural Sciences as well as field trials conducted by the industry itself. Denmark's pig producers, therefore, incorporate current knowledge in their production and make use of their own experience.

1.3.6 Control

Veterinary officers are allowed free access to production units and animal transport and may demand to see all required documentation. EU Commission officials are also allowed similar access.

At least 5% of Danish producers receive formal visits by the authorities each year or in cases where mistreatment of animals is suspected. Larger units must also conduct their own animal welfare audits. The herd's self-audit programme is checked at least once a year by the practising vet. Welfare is also checked as part of the industry's Danish Product Standard with independent audits carried out every year.

In addition, all local vets are obliged to report any cases of welfare abuse to the local office of the Danish Veterinary and Food Administration. All employees of the Danish Agriculture & Food Council are also obliged to report similar cases found during their routine farm visits. A hotline has been set up for everyone else in contact with pig herds. This is operated by employees of SEGES. Its purpose is to prevent a problematical situation developing into one of neglect.

All pigs arriving at the slaughterhouse are also subject to a formal veterinary inspection during unloading and, again, any evidence of abuse must be reported to the appropriate authority.

1.3.7 Summary

The welfare of Danish pigs is assured by good practice, supported by a range of official controls. Close co-operation between the various authorities and the industry itself, supported by a first-class advisory service, ensure that producers are equipped with the latest technical information and are fully conversant with all the rules and regulations affecting welfare and health of animals.

Extensive research and development also provide the basis for a sound legislative framework.

Co-operation between the authorities and industry organisations ensures that all aspects of health and welfare are properly considered in all research and development work. It is crucial that animal behaviour is subject to proper independent scientific evaluation in order that optimum solutions can be developed for new housing and production systems.

Danish legislation and industry agreements concerning the welfare and health of all categories of pigs is among the strictest in the whole of the EU.

1.4 Environment

1.4.1 Legislation and industry agreements

In addition to the requirements for animal health and welfare, Danish legislation also lays down a series of requirements to address the potential environmental impact of pig production, covering such areas as:

- Location and size of livestock production units
- Design of livestock units
- Emission limits according to location and livestock
 production area
- Slurry and manure disposal requirements.

SEGES has developed a series of guidelines for their local pig and environmental advisers whose task it is to assist producers in the planning and management of the livestock production and protection of the environment.

1.4.2 Location and design of agricultural holdings

Location

The regulations require that no livestock units may be established, or existing live-stock units be extended or modified in the following areas:

- Existing or planned urban zone or tourist areas
- Areas used for industrial, recreational or other uses
- A distance less than 50m from the above
- A distance less than 50m from any neighbouring homes.

Additionally, any pig enterprise with an annual ammonia emission larger than 750 kg NH3-N, being refurbished or extended, must obtain environmental approval. In addition to the general distance requirements (see above), there is a requirement for a reduction in ammonia evaporation. A number of development projects and trials have been carried out, which have demonstrated how ammonia evaporation and odour nuisance can be reduced by employing different strategies, such as the adjustment of feeding regimes, choice of particular housing systems and chemical and biological air cleaning systems. These recommendations are described in detail on the SEGES website **www.seges.dk**.

The location of livestock units must meet a series of other requirements, as shown in Figure 5.



The Ministry of Environment and Food has drawn up detailed rules for the operation of pig production units, including the storage, handling and spreading of animal slurry. The aim is to minimise pollution and the environmental impact of livestock units.

Harmony area

Depending on the size of the pig production, farms must have a certain area for the application of animal slurry. The area can either be owned by the pig producer himself or leased for a longer or shorter period. A producer may also agree with another farmer for animal slurry to be spread on his land. The

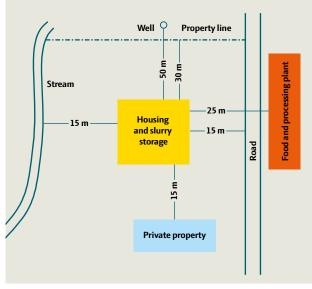


Figure 5: Location requirements for pig housing, slurry tanks, etc.

Harmony Requirement prescribes that the Land Area must be large enough for slurry application equivalent to the size of production.

Design

Livestock systems must be designed to avoid any contamination of the land or ground water. This means that flooring and drainage systems must be fit for purpose.

1.4.3 Slurry storage and spreading

The storage and application of slurry is subject to significant restrictions to regulate its nitrogen impact.

For pig units, the maximum amount of slurry allowed for spreading corresponds to 170kg nitrogen per hectare per year. Additionally, restrictions on spreading of phosphor are applied. Pig units with larger slurry amounts must conclude an agreement with other farmers for the transfer or use of the surplus. Storage capacity must correspond to at least nine months' production, to ensure that spreading only takes place at specific times. Storage units must be covered with a lid or an equivalent cover, to prevent excessive ammonia and odour emissions.

Slurry spreading may only take place while crops are growing. Liquid manure must either be injected into black earth or applied with a hose system for growing crops. This results in more effective use of the fertilizer and less odour nuisance.

Every unit producing livestock must prepare formal plans and accounts every year, which include the following details:

- Plan for the crop rotation and areas with 'green' fields
- Plan for application of fertilisers, including slurry and requirement of nitrogen and phosphorus
- Fertiliser and slurry account for the period 1st August till
 31st July to be made available to the local authorities.

The fertiliser and slurry account includes requirements for application of nitrogen. At least 75% of the nitrogen in slurry must be utilised. The annual fertiliser plan must be submitted to the authorities.

1.4.4 Production systems

The majority of Danish pigs are housed in insulated buildings with mechanical ventilation and heating systems. For some pregnant sows in loose housing systems, however, non-insulated units with straw bedding have been established. Less than 2% of sows are kept in outdoor units in Denmark. Batch production is widely used in accordance with the "all in – all out" principle and most piglets are weaned at an age of around four weeks.

Sows

Pregnant sows are housed in group systems in loose housing. Loose-housing systems are based on different design and feeding principles.

Farrowing sows are typically housed individually in specially designed pens with partly or fully drained flooring. The pens are designed so that the piglets are afforded maximum protection. All pens contain an area with an optimum ambient environment for the piglets. Several far-sighted farmers have designed their farrowing section so that some of their sows are loose housed during the lactating period.



Sows go into a farrowing pen seven days before the litter is due. These individual pens are specially designed to minimise any possible harm to the piglets.

Weaners

Weaners are housed in special units, in groups of 20-40 animals, where the temperature and air supply are adjusted to the needs of each age group. Most units are designed with 'twoclimate' pens with partly slatted flooring and a cover. The pigs are fed ad libitum and the units are managed on an 'all in - all out' basis. Pigs are kept in the weaning unit from 7 to 30kg.

Finishers

Finishers are housed in pens with 12 to 18 animals and are fed ad libitum throughout the growth period. Most systems are equipped with mechanical ventilation, which is automatically controlled. Pigs are housed in pens with slatted flooring, but one third of the flooring must be solid or drained. Batch production with 'all in - all out' management is mainly used for reasons of improved health and hygiene. The pigs enter the unit at a weight of around 30kg and are sent for slaughter when they reach a weight of around 110kg.

Another system is also becoming prevalent in Denmark whereby the pigs are kept in the same pen from weaning (7-8kg) to slaughtering (approx. 110kg).

In co-operation with the local advisory service, most pig producers undertake regular control with production in individual pens. This enhances the potential for optimal production of sows, piglets and finishers. Data on reproduction, feed consumption and daily gain is included in the registration.

1.4.5 Control and monitoring

It is the responsibility of the local authorities to ensure that the rules for the establishment of livestock farming, storage and spreading of slurry are properly observed. This is achieved by regular control of all farms.



The weaned piglets move to new accommodation, usually in groups of 20 to 40 animals. The typical design is a 'two climate' pen, with a partly slatted floor and a covered area.

New equipment is frequently tested to ensure that it functions properly and meets the animals' needs. A special agreement between the authorities and supply industry ensures that all flooring systems on the market are durable and fit for purpose. Close co-operation with manufacturers of housing equipment and ventilation systems ensures that research and test results as well as practical pig production experience are incorporated into the development of new products.

The Danish authorities ensure that compliance with all rules affecting slurry spreading is observed. This is achieved through approval of annual plans as well as inspection of selected farms. Any infringement found is subject to financial penalty.

1.4.6 Summary

Rules for the establishment of livestock farming, storage and spreading of slurry ensure that the industry works in parallel with the production cycle of arable crops rather than causing environmental damage. Legislation also ensures a high level of sustainability in modern livestock farming systems.

Official control, supported by industry agreements, ensure that rules are properly observed, and high-quality housing and systems are used which pay due regard to the welfare and health of the animals.

1.5 Health

1.5.1 Legislation and industry agreements

Danish legislation lays down a number of requirements for housing design which, in addition to animal welfare, also protects the pig against injury.

In addition to this, the industry has also drawn up a set of guidelines to ensure a high health level in all pig herds that are controlled through the industry's DANISH Product Standard. There are additional regulations for special herds within the Specific Pathogen Free (SPF) system. There are also requirements for protection from external contamination and the monitoring of specific diseases.

Practising veterinarians have a key role in the maintenance of high health standards. The Veterinary Act outlines the rights and responsibilities of veterinarians. The Act forms the basis of detailed regulations concerning the use of veterinary medicine, the establishment of health advisory agreements for pig herds and animal welfare self-audits.

To limit the presence of Salmonella in food products, the authorities in Denmark have established a regulation concerning Salmonella in pigs.

1.5.2 Health levels for pig herds: conventional and SPF

The Danish industry operates two health levels: conventional and SPF. In conventional or ordinary herds, the animals' health status is not systematically controlled, but is known by the herd owner himself and his veterinarian.

The special SPF status ensures that these herds are declared for a number of diseases, including Mycoplasma, hyopneumonia, Actinobacillus, pleuropneumonia, swine dysentery, PRRS, mange, lice and atrophic rhinitis. SPF herds can be established by total depopulation, when the previous herd has been slaughtered and the whole unit is cleaned, disinfected and left empty for a specific period, until the introduction of SPF animals. The security of the system is based on a high level of bio security and close veterinary supervision.

SPF herds may carry one of the above diseases, but, in this event, the herd may remain a SPF herd but with a qualification, e.g. SPF + ms (SPF with mycoplasma).

Around 80% of all sows and 40% of finishers in Denmark have SPF status. Many other herds operate to similar rules and standards, although they do not have the formal SPF accreditation.

On the SPF website (**https://spfsus.dk/en**), more detailed information on the SPF system can be found, together with information on the health status of all pig herds in Denmark.

1.5.3 Regional Veterinary Officers and Veterinarians

Veterinarians

To practice as a veterinarian in Denmark requires formal authorisation. Only practising veterinarians, who are registered under the Ministry for Enviroment and Food, may treat sick animals. Practising veterinarians are also responsible for reporting evidence of certain diseases to the regional control as well as providing support for any disease control programmes, where necessary.

Veterinarians must purchase prescription medicines at pharmacies or from any other distributors approved by the Danish Medicines Agency. When purchasing or prescribing medicines, veterinarians must submit their authorisation number. The veterinarian may supply medicines for five days of treatment. If the herd has entered into an advisory agreement, and medicines are permitted to be stocked for an extended period, the veterinarian may not supply medicine, but prescribe it. The requirement governing prescription medicines ensures that there is clear separation between the prescription and sale of veterinary medicines, e.g. antibiotics and vaccines.

The herd veterinarian must take action where he finds any abuse of animals taking place and any serious offences must be reported to the police.

Veterinary inspectors

The Danish Veterinary and Food Administration's veterinary area consists of a central office supported by three departments in the North, South and East of Denmark. Each regional department has a veterinary inspector with overall responsibility for ensuring compliance with the Animal Protection Act and that contingency measures are in place regarding the monitoring and control of infectious diseases and other potential risks.



All use of veterinary medicines must be registered, including details of the animals treated, the type of medicine and the amounts and when the treatment took place.

1.5.4 Health and treatment

A veterinarian may only hand over or prescribe prescription medicines for the treatment of sick animals on the basis of a formal diagnosis by the veterinarian. Prophylactic use of antibiotics is not allowed.

Certain medicines may only be used if the treatment is carried out by the veterinarian. If a treatment has a specified withdrawal period (i.e. release for slaughtering), the veterinarian must advise the farmer accordingly and confirm the details in writing.

Use of fluoroquinolones are strictly regulated by the authorities. In 2019 no fluoroquinolones were used for pigs in Denmark. In 2010 the pig industry introduced a voluntary ban on third and fourth generation cephalosporins. Less than 200 grams were used in 2019. Colistin was phased out in 2018, and in 2019 less than 200 grams of colistin was used for pigs.

After completing diagnosis and starting treatment, a veterinarian may (providing the owner of the herd has not entered into a health advisory contract) only supply or prescribe further medication for a period of 5 days.

When a veterinarian supplies medicine/prescription to the producer, he must advise the producer and confirm in writing the following information:

- Formal diagnosis
- Animals to be treated
- Which medicine shall be used for treatment?
- Dosage
- Means of administration
- Withdrawal period, before animals can be sent for slaughter.



More than 90% of the Danish pig producers have a formal agreement with their local veterinarian, including a detailed health plan for the unit. This agreement requires that the local vet consults with the producer between four and twelve times per year.

The written record must be kept on-site for five years and the veterinarian must retain it for a five-year period.

Unused medicines must not be stored on-site after the prescription period has expired.

When a producer uses veterinary medicines, the following information shall be recorded:

- Animals which have been treated
- Date of start and end of medication
- Medicines used
- Reason for treatment
- Dosage and manner of administration

This record must be kept on-site for a period of five years.

Health Advisory Agreement/animal welfare self-audit

Compulsory health advisory agreements: Herds with more than 300 sows, gilts or boars, 3,000 finishers or 6,000 piglets must enter into a health advisory agreement with a veterinarian.

The number of annual advisory visits to sow herds is 9 and 4 for finishing herds.

All major pig producers must enter into a compulsory health advisory agreement with a practicing vet. All other units can enter into a voluntary health agreement. The content and the requirements for both the veterinarian and the producer are identical irrespective of whether the health advisory agreement is compulsory or voluntary. All producers who have entered into a health advisory agreement with a veterinarian must draw up a self-audit programme. The industry has established its own code for animal welfare in pig herds and this may form the basis of the producer's self-audit programme. The practising vet must audit the producer's self-audit programme on an on-going basis.

The number of advisory visits depends on which livestock groups there are in the herd and to which category the producer belongs. Categorisation depends on whether the farmer has been previously involved in animal welfare and/or medicinal issues.

During each herd visit, the veterinarian must form a view on animal welfare and health conditions. At least every three months, the veterinarian must prepare a written report which, in addition to animal welfare and health issues, must also contain an evaluation of all relevant data.

The veterinarian must keep a record of contact with each herd. The record must contain:

- Data on prescribed and supplied medicines (product name, amount and dosage as well as the disease treated)
- Data on the withdrawal period advised to the producer
- Copy of the producer's veterinary medicine register or a statement completed based on records and information on unused veterinary medicines
- Results of laboratory analysis
- Conclusion at each advisory visit
- Copy of the visit report.

The producer receives a copy of the information the veterinarian has added to the record. The veterinarian must keep the record for at least two years.

For herds with an advisory agreement, the veterinarian may prescribe medicines for a period of 35-63 days depending on the animal groups and advisory category of farmer practice.

1.5.5 VETSTAT

All use of medicines for livestock must be recorded via the VETSTAT database (Veterinary Medicine Statistic). The programme registers the use of all therapeutic medicine, sera and vaccines for each herd. The pharmacy, veterinarian and feed mills must submit the following information to VETSTAT:

- Animal type and age group treated
- Identity of the herd (CHR number)
- Diagnosis (or reason for medicine prescription)
- Name and amount of medicine prescribed
- Name of the veterinarian prescribing the medicine.

The information is used by the Zoonosis Centre to analyse in detail how medicine is used. The data recorded in VETSTAT provides the basis for examining medicine consumption according to animal species, age, diagnosis and other parameters. It is hoped that this data will allow the authorities to examine more clearly any relationship between the use of medicines and the occurrence of resistant bacteria.

It will also become possible for farmers and veterinarians to benchmark their own medicine use against other norms measured in the VETSTAT database.

The information is accessible to farmers and veterinarians, i.e. it only applies to the herd owner's own herd, and veterinarians

only have access to data from the producers with whom they have a health advisory agreement. On the basis of this data, they can monitor consumption within the herd, and check that it remains below the yellow card limit. The authorities also have access to this information.

'Yellow card scheme' On the basis of data registered in VETSTAT, a limit has been imposed on antibiotic consumption in pig herds. Herds with an antibiotic consumption that exceeds determined limits are assigned a yellow card. A yellow card means that, within a nine-month period, the herd shall reduce antibiotic consumption to below the limit.

1.5.6 Control

All herds must be visited by a veterinarian at least once a year. All large herds are covered by the compulsory health advice requirement and must have between four and nine annual visits.

The SPF breeding and multiplying herds are controlled by veterinarians from SEGES during monthly visits, when clinical control is carried out and samples are collected for serological and bacteriological examination for SPF diseases.

The SPF production herds are monitored by their local veterinarian. Status samples are collected once a year and submitted for serological examination for mycoplasma, pleuropneumonia and, in certain cases, PRRS.

All the records held by the local veterinarian are available for inspection by the Danish Veterinary and Food Administration.

With serious or repeated violation of the provisions on health advice, both the veterinarian and the producer can be denied the right to issue prescriptions and to treat animals with prescription medicines for up to five years respectively. The industry has introduced a fine if residues of antibiotics are found in the carcass. A fine is levied if antibiotic residue is found in a random sample from the supplier.

The Danish Zoonosis Centre at the National Food Institute constantly monitors the development of resistant bacteria, consumption of medicines, etc. The results are published each year in DANMAP report.

1.5.7 Summary

In Denmark, animals are not treated with preventive antibiotics. Additionally, veterinarians do not sell antibiotics, but only prescribe them. Both options mean that the consumption of antibiotics in Denmark is generally low. Since the introduction of 'Yellow card' scheme the recorded use of antibiotics has fallen.

The VETSTAT database enables the Zoonosis Centre to analyse the usage of all veterinary medicine in Denmark, and the data will be used to minimise any unnecessary use in future.

Comprehensive registration of animal health and any medical treatment provides for the detailed documentation of the health status of individual herds.

1.6 Feedstuffs

1.6.1 Legislation and industry agreements

The Danish Ministry of Environment and Food is responsible for drawing up legislation on feedstuffs and the current Feedstuffs Act incorporates all relevant EU legislation. The objective of the Act is to regulate trade in feed and including protection of buyers against raw materials and feed mixes of poor quality. The Act states that 'feedstuffs must only be used, if normal use does not constitute a danger to the health of animals and humans or to the environment'. The Act also contains detailed requirements for the content of feed mixes.

The requirements for feed and feed manufacturers are laid down by the Danish Veterinary and Food Administration under the Ministry of Environment and Food, including a stipulation to combat Salmonella in feed.

The Danish pig industry decided to ban the use of antibiotic growth promoters in feed for pigs in January 2000.

In addition to legislation, producers have adopted a series of SEGES Guidelines for the composition of feed, according to the pigs' needs for various nutrients such as amino acids, minerals and vitamins, related to age, weight and production status. Although only guidelines, these are closely observed throughout the industry and communicated widely through the advisory services.

Extensive testing has formed the basis of guidelines for maximum use of certain ingredients in feed for sows, weaners and finishing pigs. Recommendations have also been developed for the maximum levels of fat and vegetable oils in feed for finishers: the level of polyunsaturated fats, such as rape or soya oils, should not exceed 1%. EU regulations require that all feeds must be accompanied by a notice containing information on key ingredients and nutrients in the feed.

1.6.2 Composition of feed

Nutrients:

Feed contains a series of nutrients. It is important to establish the presence of energy, amino acids, vitamins and minerals.

Feed Additives:

Substances, micro-organisms and preparations that are not feedstuffs or premixed feed and which are added to feed or water for the purpose of one or more of the following functions:

- a) a positive effect on feedstuff quality
- b) a positive effect on quality of animal products
- c) the fulfilment of nutritional needs
- **d)** a positive effect on environmental implications of livestock production
- e) a positive effect on production yield and welfare by improving intestinal flora or digestibility of feed

The iodine number:

The iodine number is a standard that expresses content of unsaturated fatty acids in fat. If the content of unsaturated fatty acids is high in the feed (e.g. from fishmeal), this also results in a high iodine number in fat. It is recommended that the feed composition takes account of the fact that the iodine number in fat should not be too high as this may affect the keeping quality of the meat. Most feeds are a compound of basic raw materials and additives. Feeds are graded according to nutritional content and digestibility.

Additives are defined as substances or products incorporated in feeds, which influence the properties of the feed or the livestock production itself. They include amino acids, micro-mineral substances, vitamins and probiotics.

If feeds contain the essential nutrients, then individual ingredients only effect daily gain and production economy and have little bearing on meat quality. Therefore, only guidelines are set for use of raw materials, and their use is not subject to official control.

Feeds for sows, weaners and finishers have different nutritional and digestibility requirements. The guidelines for usage of feeds assume that the nutritional content of the raw materials can be clearly established and remain constant.

The guidelines consider the following assumptions:

Appetite

Feed intake decreases if it is unappetising or contains harmful ingredients

Meat quality

Some ingredients have an adverse effect on taste, colour, consistency and keepability of the meat. For example, the use of fishmeal is not permitted in pigs over 40kg in weight

Other recommendations for producers include:

- Gradual introduction of new feed mixes
- Care in respect of feed composition.

1.6.3 Raw materials

A typical feed mix for pigs in Denmark consists of barley or wheat and soybean meal. Barley or wheat constitutes between 50% and 75% of the feed mix whereas soybean meal normally makes up 25%. The remaining part of the feed mix may consist of a number of other raw materials such as:

Rapeseed meal

Up to a maximum of 15% in pig feeds.

Peas

Primarily used for finishing pigs and may account for 40% of feed mixes. Used rarely.

Fishmeal

Only used in feed mixes for weaners (up to 40kg). Its use has declined significantly in recent years due to cost in recent years due to cost.

Fat

Used both as vegetable and animal fat. Added fat typically constitutes between 1% and 3% of the feed mix.

Meat and bonemeal


Use of meat and bone meal has been bannedfrom use throughout the EU.

Catering by-products

Use of catering by-products containing animal protein is banned.

Milk products

Primarily used for weaners and normally just skimmed milk, up to 25% of the feed mix.



Feed for Danish pigs consists mainly of wheat, barley and soybean meal. The use of antibiotic growth promoters in feed has been prohibited since January 2000.

1.6.4 Standards for nutrients

When evaluating different feedstuffs, the following standards are used:

Amino acids

Standards are set for amino acids defining the minimum content of amino acids to ensure optimal growth and lean meat percentage. Under supply in relation to the norms will reduce production results.

Minerals and vitamins

The standards for minerals and vitamins are based on the pigs' minimum requirement and include a safety margin. It is not recommended that minerals or vitamins are added at levels above the standard.

1.6.5 Feed production

Pig feed may be purchased as ready-mixed compound feed in pelleted form or the feed may be mixed on farm (home-mixing) as feed mash. Around 40% of the pig feed in Denmark is manufactured as compound feed, while the remainder is mixed on farm.

Whether in manufacture of compound feeds or home-mixing, the industry's nutrient standards must be followed, to ensure wholesome feed for optimal growth and exploitation of the pigs' genetic pre-disposition for a high lean meat percentage.

Admixture

The EU's feed hygiene regulations require all farms to be formally registered with the Danish Veterinary and Food Administration. Farms that manufacture feed with an admixture of pure



Feed is either bought in as compounds or mixed on-farm. Today around 60% of pig feed is 'home mixed' by the producer.

additives or premixes must be registered as HACCP herds and, like the feedstuff industry, follow a quality assurance system that complies with the HACCP principles (HACCP: Hazard Analysis and Critical Control Point). Farms that use ready-mixed feed or produce feed using supplementary ingredients or mineral feed mixes must be registered in accordance with the rules concerning good manufacturing practice (GMP).

Salmonella

The Danish pig meat industry has prepared a series of guidelines to limit the development of Salmonella in pig herds.

The Ministry of Environment and Food states that feed manufacturers must have measures in place to eliminate Salmonella from feed. Most feedstuff companies heat-treat feed to at least 81 °C in order to meet this and other requirements laid down in the regulations. Salmonella-contaminated raw materials must also be heat-treated to at least 81 °C. Therefore, all feed purchased by Danish pig producers is covered by a control system for the content of Salmonella.

Guidelines are also followed regarding increased hygiene in silo and feeding systems so as to safeguard against Salmonella contamination. Home produced grains and peas do not constitute a high risk from Salmonella contamination, providing proper steps are taken to avoid infestation by rodents, birds and pests.

1.6.6 Feeding systems

The choice of feeding system depends on whether dry or wet feed is used and whether feeding is restricted or ad libitum.

Dry feed may be given as meal or pellets. Pigs consume pelleted feed nearly twice as fast as meal-based feed, but wet feeding allows the most rapid feed intake. The choice between restricted or ad libitum feeding depends on factors such as weight gain, lean meat percentage and feed consumption. A rise in the weight gain may increase the number of pigs produced per pen place, while extra gain is not considered economically significant if there is plenty of space available in the finishing unit. The feed price and the scale of charges and deductions levied at the slaughterhouse also play a role. The producer will choose his type of feeding regime based on type of pig, the housing system and feed sources available.

1.6.7 Control

The Danish Veterinary and Food Administration under the Ministry of Environment and Food is responsible for ensuring that feeds meet the specified standards for content of nutrients, additives and other ingredients.

A number of EU approved chemical and microbiological analytical methods are used.

Using microscopic botanical analysis, the Danish Veterinary and Food Administration can establish whether the composition of a feed meets the specification described on its label or accompanying notice or whether raw materials have been used that are not described on the label. The EU has defined tolerances for how much a control analysis may deviate from the declared content of nutrients in the feed. Control and analysis results are published in annual reports. In this way, assessments are carried out on an on-going basis as to whether the feed companies have mixed the feed correctly and comply with the regulations.

The feed industry has established a self-audit programme. As a result, official control is more in the nature of a self-audit control. This means that a very limited number of feed samples for control analysis are carried out.

The feed companies are audited according to the standard of their own self-audits. The Danish Veterinary and Food Administration takes random samples of feed and raw materials based on a risk assessment. Testing, therefore, is not coincidental and the results must be evaluated on this basis. Only approved analysis methods are used. Annual reports containing the control and analysis results are published specifying the companies' names.

The Danish Veterinary and Food Administration's control of additives in feed consists in part of account-based controls on consumption and in part of random sampling at manufacturers and distributors. Control and analysis results are published in annual reports along with the company name.

The Danish Veterinary and Food Administration tests feed samples for Salmonella contamination and carry out inspection of production lines and again the results are published on a quarterly basis.

In addition, the Danish Veterinary and Food Administration visit around 5% of all herds in Denmark each year, to ensure correct procedures are being observed by home-mixers.

Ready-mixed feeds are also assessed at the industry's own test farm. Different feed mixes for weaners and finishers are tested in growth trials and their impact on productivity is assessed. Feed mixes are purchased without prior knowledge of the companies involved and thus provide an independent and objective assessment of products available for producers. In addition to the official controls, the pig industry also carries out regular control campaigns of purchased feed and mineral mixes in order to test the feed's content of essential nutrients. I nutrients.

1.6.8 Summary

The official control of feed production in Denmark covers composition, content of nutrients and additives in feed as well as presence of unwanted substances. This ensures a continuous check on the quality of feed used in pig production and that there are no unwanted residues in meat. It also ensures that manufacturers produce feed which meets specifications laid down between buyer and seller.

Introduction of Salmonella to herds via feedstuffs is minimised by the control programme described above. The fact that all analysis results are put in the public domain ensures a quick reaction from the producer where feed suppliers are falling short.

Official control is supplemented by advice and guidance on quality standards that benefit the taste of Danish pork. By observing these guidelines, producers can combine production efficiency as well as producing high quality livestock.







Transport and pre-slaughter treatment

Chapter 2 describes the transport, lairaging and stunning of pigs at the abattoir. These processes are crucial to meat quality and, animal welfare. The integrated production system in Denmark ensures good coordination between the pig producer, the haulier and the slaughterhouse.

2.1 General

The proper treatment of pigs during collection, transport, at the lairage and prior to stunning at the slaughterhouse have a major impact on meat quality as well as meeting the industry's responsibilities in showing due consideration for the welfare of the animals in their charge.

For many years, the industry and the authorities have sought to improve the treatment of animals at this critical stage. This has resulted in improved collection from the farm, well-designed transport vehicles and a highly organised transport system as well as improved systems for the lairaging and stunning of pigs at the abattoir.

Pigs are delivered directly from the producer to the slaughterhouse. There is a close coordination between the pig producer, the haulier and the abattoir and a Code of Practice (Danish Transport Standard and company standards) is followed which exceeds legal requirements. SEGES provides comprehensive information to assist producers in assessing their animals before they are sent for slaughter.

2.1.1 Producers

Pig producers will have a contracted agreement with the slaughterhouse regarding delivery of animals for slaughter. The producer will normally be committed to deliver animals to the same slaughterhouse company and the company will be obliged to receive all the deliveries for slaughter. The contracted agreement will set up rules for production and delivery of pigs (Code of Practice and DANISH Product Standard).

The producer may choose to transport his pigs to the abattoir himself or the slaughterhouse may arrange transport on his behalf.

2.1.2 Haulier Agreements

The slaughterhouse is responsible for the coordination of the transport of pigs to the abattoir, so deliveries of pigs are spread throughout the day. The slaughterhouse enters into agreements with one or a number of private hauliers to handle the transport.

The contract includes a fixed price and in some cases the geographical area to be covered. As a part of the agreement, producers may obtain a transport deduction per pig if a large number of pigs are collected together or if the pigs are collected at night. Good collection facilities and loading conditions enhance animal welfare and ensure an effective delivery system and are rewarded by reduced transport costs.

2.1.3 Haulier License

Hauliers must be licensed to transport pigs. The authorisation is issued by the Danish Veterinary and Food Administration.

Drivers of animal transport must understand the needs of animals during transportation and must have received adequate training in the subject at special transport courses. By ensuring that all drivers are familiar with the animals' behaviour and requirements, the pigs are assured of the best possible transport.

It is a legal requirement that everyone involved in handling animals during transport should receive basic training in the transport of animals. The training covers the rules and regulations within this field. In addition, the drivers and their colleagues receive specific training for one or several species. This additional course is also known as Certificate of Competence training. The certificate, which is exam based, is awarded by an independent body authorised by the Danish Veterinary and Food Administration.

Vehicles for the transport of pigs must be approved by the Danish Motor Vehicle Inspectorate and the industry has adopted the guidelines set out in HST (Handbook on Pig Transport) for all new vehicles being built to ensure compliance with all the latest knowledge and best practice.

2.1.4 Journey distances

Production and transport planning at the slaughterhouse company ensures short transportation time and that space is available at the lairage in the slaughterhouse ensuring the specified resting time before slaughter. Transport time is normally less than 4 hours and normally less than 100 km.

2.1.5 Control

The transport of pigs is controlled by a special authority, The Board for Animal Welfare during Transport and also by the veterinary control at the slaughterhouses. This Board includes representation from the police and the appropriate veterinary authorities. At the abattoirs, during lairage and stunning, control is the responsibility of The Danish Veterinary Service.

The Danish Motor Vehicle Inspectorate approves and ensures that transport vehicles meet all legal requirements.

Random checks on animal transporters, to check loading densities and the condition of the vehicles are carried out as part of the remit of The Board for Animal Welfare during Transport

The Danish Veterinary Service and the slaughterhouses are responsible for controlling that the vehicles are properly cleaned and not overloaded and that the animals are fit for transport.

When the pigs are unloaded at the slaughterhouse, their welfare condition is checked in accordance with EU regulations. In addition, The Danish Veterinary Services inspects the

operation of lairaging and stunning facilities and the results of the welfare inspections.

An appointed Animal Welfare Officer at the slaughterhouse is responsible for control and inspection of animal welfare at lairage and during stunning. Inspections are performed by trained and competent employees only.

2.1.6 Summary

The Danish system delivers well-co-ordinated transport of pigs for slaughter, including their lairage and stunning. It is based on the following:

- Short transport distances
- Fixed agreements between hauliers and slaughterhouses
- Producers' pigs typically delivered to the same abattoir
- Producers' pigs collected by the same haulier •
- Considerate treatment of the animals.

These factors ensure that the following apply:

- Maximum protection against the spread of disease during transport
- Best possible animal welfare during the pre-slaughter handling of pigs
- Low mortality during the transport and lairaging of pigs.

2.2 Collection

This stage concerns the manner in which pigs are transferred and held in special facilities on-farm prior to collection and delivery to the abattoir.

2.2.1 Legislation and industry agreements

Collection facilities for pigs at the farm must comply with specific legislation, including legislation regarding the welfare of animals during loading and transport.

Danish legislation also requires that on departure pigs must be clearly marked to allow the identification of the producer. If the load only consists of animals from one production site, it is not necessary to mark the animals, if the receiving slaughterhouse has a traceability system that can handle unmarked animals, and it requires an approval from the Danish Veterinary and Food Administration.

The supplier of animals shall deliver food chain information regarding each animal delivered to the slaughterhouse.

To avoid spread of disease, the industry has adopted a set of guidelines for the design of the collection area on-farm as well as rules for delivery of pigs to the slaughterhouse. Producers may access the guidelines on **www.seges.dk**.

DANISH Product Standard sets out specific requirements regarding delivery of pigs to the slaughterhouse.

2.2.2 Supplier number marking

Before delivery to the slaughterhouse, slaughter pigs are tattooed with a five-digit supplier number on each gammon. This marking ensures traceability of every single pig and that the slaughterhouse can identify the supplier of each animal. As a result of structural developments in the Danish pig industry, group deliveries are possible (for a more detailed description see 2.3.4). In other words, a producer can supply a vehicle load of pigs to the slaughterhouse without the need for individual pigs to be individually tattooed. Group delivery is a voluntary alternative to individual tattooing.

2.2.3 Collection systems

To prevent spread of disease between herds and to ensure considerate treatment of the pigs at the time of delivery, most farms have now established special collection facilities.

There are four types of collection arrangements:

- Collection pens
- Special delivery vehicles
- Collection points
- Direct delivery.

Collection pens

When using collection pens, the pigs are moved to a separate housing unit, which is isolated from the rest of the herd.

Special delivery vehicles

These are mobile collection pens. The pigs are loaded directly onto the delivery vehicle, taken away from the herd to a specific location and loaded onto the transport vehicle. The method protects the herd against the risk of infection from the transport vehicle. The pigs may be held for a maximum of two hours in these delivery vehicles.

Collection points

The collection point is a delivery area to which the pigs are taken immediately before loading and serves as prevention against disease spreading to the remaining pigs.

Direct delivery

For a direct delivery, pigs are taken directly from the pens to the transport vehicle. The respective housing section is temporarily isolated from the remaining pigs and the driver is not allowed to enter the housing sections.

For collection facilities non-slip ramps or concrete platforms are usually installed. Good loading conditions enhance animal welfare and ensure an effective delivery system.

Use of electric goads is not permitted.

2.2.4 Disease prevention

By observing the following guidelines, the farmer can safeguard his herd against any disease transmission from the transport vehicle:

- The collection facility must be clearly separated from the other housing units, which also applies to equipment and employees
- Effective cleaning and disinfection must be carried out after each delivery of pigs
- Drains and slurry pipes in the collection area must not be directly connected to other housing units
- The haulier must only enter the collection facility.

2.2.5 Control

Specialist pig advisers can assist the farmer in the design of his collection facility. The industry has introduced guidelines for the design of the collection room as well as special regulations for the delivery of pigs. Good collection facilities and loading conditions enhance animal welfare and ensure an effective delivery system and are rewarded by the slaughterhouses with reduced transport costs. These factors encourage good animal welfare and minimise the risk of disease transmission.

The Danish Veterinary Service checks that the pigs only have one tattoo on each hindquarter. If any pig has more than a single tattoo on each hindquarter, this represents a breach of legislation and follow-up action is taken.

2.2.6 Summary

Collection facilities are designed with a view to disease prevention, a high standard of animal welfare and an effective delivery system. Additionally, each pig producer has access to specific guidelines on delivery of pigs prepared by SEGES.

The following recommendations will ensure minimum stress and maximum comfort during delivery:

- Reducing the mixing of pigs from different pens to a minimum
- Loading the pigs in a considerate manner
- Ensuring a low stocking density in the collection facilities
- Installing solid non-slip loading platforms.

Proper and considerate handling of pigs also minimises the risk of PSE and skin damage.

Tattooing with the supplier number makes it possible for the slaughterhouse to identify the origin of each animal and, therefore, complies with the EU's regulations concerning marking, registration and traceability when moving pigs. Some slaughterhouses have a traceability system that can handle unmarked animals.

The supplier shall ensure food chain information regarding each animal delivered to the slaughterhouse.

2.3 Transport and lairaging

This stage covers transport from the farm, unloading and holding of pigs in the lairage at the abattoir.

2.3.1 Legislation and industry agreements

Transport of pigs are controlled by EU and Danish legislation, which also lay down requirements for people involved in transporting animals.

Live pigs must be formally examined by a veterinarian no later than 24 hours after arrival at the slaughterhouse and a maximum of 24 hours before slaughter.

Requirements for the design of lairages at the slaughterhouse, as well as the handling of pigs during housing, stunning and slaughtering are in accordance with the EU's regulations.

Danish Meat Research Institute, DMRI, Technological Institute, has drawn up several additional guidelines to be followed at this stage to ensure good meat quality. These cover best practice from the time the pigs are collected to final stage of the despatch of primal cuts from the slaughterhouse (see Appendix 6). Special training in animal welfare of employees working in the lairage and stunning area is required by the slaughterhouses.

2.3.2 Delivery registration

The producer will typically inform the slaughterhouse on a delivery 3 days in advance allowing the slaughterhouse to plan the production accordingly. Most pigs are transported by appointed hauliers, but a few producers choose to transport their animals to the slaughterhouse themselves.

The slaughterhouse is responsible for the coordination of transport, so that this is distributed evenly over the whole day and any unnecessary waiting time is avoided. This is achieved by informing each driver of the time intervals during which the pigs must be delivered to the slaughterhouse.

2.3.3 Transport

To ensure considerate treatment of animals, transport vehicles are equipped with proper loading facilities, non-slip floors and mechanical ventilation.

In addition, the following guidelines must be followed:

- Maximum of 15-20 pigs in each compartment of the vehicle
- No vehicle overloading
- Careful driving with no unnecessary stops
- Local agreements on delivery must be observed
- Drive boards and rattlers are used for moving pigs and the use of electrical prods is prohibited
- All vehicles cleaned and disinfected before leaving the slaughterhouse.

A minor part of finishers is delivered to the slaughterhouse by producers themselves. If producers deliver pigs to the slaughterhouse themselves, transport documentation is also necessary, and the transport has to conform to the same standards as required for external hauliers.

Before arrival at the farm, the haulier notifies the producer to ensure that the pigs are ready for delivery. The risk of disease transmission is therefore minimised, since contact between the transport vehicle and the herd can be avoided. It also ensures good working practice and consideration for the welfare of the animals to be collected.

Before departure, the driver must check that all pigs are fit for transport. Any sick or injured pigs may only be transported



To minimize the risk of any disease spreading, all transport vehicles must be cleaned and disinfected after unloading and before leaving the slaughterhouse.

under special and specific conditions. As a rule, only healthy pigs are transported to the slaughterhouse.

For each journey, a document is issued stating the food chain information:

- Place of departure and date
- Time of transport (departure and arrival)
- Number of pigs transported
- Herd of origin
- Destination
- Registration number of vehicle and trailer
- Driver/transport company
- Time of unloading

Upon arrival at the slaughterhouse, the driver stamps the documents and passes them to the representative of the Danish Veterinary Service. Food chain information is transferred to the slaughterhouse. All hauliers are GPS monitored by the slaughterhouse, which provides for further controls of transport routes and times. Many self-drivers are also part of the scheme. GPS monitoring of arrival is at some slaughterhouses an alternative to stamping of the documents.

After unloading at the abattoir, the transport vehicle must be cleaned and disinfected.

2.3.4 Group delivery

Structural developments in Denmark's pig industry mean that a number of pig producers are of a size that enables the delivery of entire vehicle loads of finishers to the slaughterhouse. Following a request from the industry, legislation has been adapted so that it is now possible to deliver finishers directly from a pig farm to a slaughterhouse in Denmark without the need for individual pigs to be individually tattooed. Traceability



To ensure considerate handling of animals during transport, all vehicles are equipped with proper loading facilities, non-slip flooring and mechanical ventilation systems. The veterinarian inspects all pigs at the slaughterhouse during unloading. The use of electric goads is not permitted during the unloading and lairaging of the pigs.

back to the farm of origin is instead made possible through so-called "batch identification". The scheme assumes an agreement between the individual producer and the slaughterhouse. The producer, transporter and slaughterhouse must meet several requirements in order to be included in the scheme, and it must be approved by the Danish Veterinary and Food Administration. Batch delivery is a voluntary alternative to individual tattooing. If a producer wishes to supply non-tattooed pigs to the slaughterhouse, it is also a pre-requisite that there is a trading agreement with one piglet supplier.

2.3.5 Lairaging

The slaughterhouses have adjustable, slip-resistant unloading ramps, which make the unloading of pigs easier and provide them with additional protection. Electric goads must not be used during unloading and lairaging of slaughter pigs, and all pigs must be allowed to move of their own free will wherever possible.

During unloading, the veterinarian examines all the pigs while moving, so that any injuries or animal disease may be detected more easily. Pigs injured during transport are placed in an observation pen or are killed immediately.

All vehicle operator's reports contain a record of the number of pigs which each transport vehicle is allowed to carry. By checking this documentation, the veterinarian ensures that vehicles are not overloaded.

After the veterinary inspection, the pigs are led into lairaging pens where they remain for approximately one hour before slaughtering. The pens are well-ventilated with drinking water facilities. In addition, the lairage is equipped with a misting system to cool pigs in hot weather. This meets the require-



The veterinarian ensures that all welfare requirements are fully observed. Pigs are examined as they are unloaded from the vehicle. While the pigs are moving, any injuries can be easily detected. Any pigs injured during transport are treated or killed straightaway.

ments for animal welfare as well as ensuring good meat quality by minimising stress.

If pigs are housed at the abattoir overnight, they must be fed and tended. If they exceptionally should remain at the abattoir over the weekend, they must also be fed and attended to daily.

2.3.6 Control

By inspecting the license of the transport vehicle and the accompanying documentation, the veterinarian checks that the pigs have been properly transported. Dead or injured pigs are recorded by the slaughterhouse.

If any aspect of transport is found to have been unacceptable, the haulier is formally advised. In more severe cases, the police may be informed, or the haulier may have his licence withdrawn.

In addition, the veterinarian and the slaughterhouse shall carry out random checks to ensure that:

- Vehicles are not overloaded
- Vehicles are cleaned and disinfected before leaving the slaughterhouse
- Pigs are housed in proper conditions.

The veterinarian must as part of the meat inspection carry out a visual inspection of every pig prior to slaughter. Normally, pigs are examined as they are unloaded from the vehicle. If the pigs stay overnight in the lairage (more than 24 hours), the veterinarian examines them again immediately before slaughter. Special pens for sick animals are available in all slaughterhouses, enabling closer examination of these animals.

The veterinarian ensures that all welfare provisions have been observed and that there are no signs of animal disease. This includes visual inspection of the pigs in movement to identify those with any lameness or visible injuries. This inspection will determine whether the animals are sick, exhausted, aggressive or showing other disorders. Pigs suspected of being sick or medicated must be closely examined so a formal diagnosis may be made. If it is necessary to examine the animal after slaughter to obtain a correct diagnosis, then the pig must be slaughtered separately or marked with a special tattoo.

The slaughterhouse checks the operation of the lairage daily to ensure that all pigs have access to fresh water, that the equipment is properly working and that the general conditions under which the pigs are held ensures their welfare is given proper consideration. The slaughterhouse also conducts daily self-audits of unloading and lairage. The self-audits conducted by the slaughterhouse is frequently audited by the Danish Veterinary and Food Administration.

2.3.7 Summary

Proper delivery, transport and housing of pigs will result in the following:

- Minimal injuries
- Good animal welfare
- Minimum risk of disease spread
- Low stress levels resulting in good meat quality
- Full traceability.

The requirements for the cleaning and disinfection of transport vehicles at the slaughterhouse also minimise the risk of disease spread.

Together with the short transport distances to slaughterhouses and transport vehicles that, in several respects, exceed legislative requirements, the improved handling of pigs has reduced the level of mortality during transport and lairage to below 0.01 %. On the basis of available information, this figure is significantly lower than that for most major pig producing countries.

2.4 Stunning



The pigs are stunned in groups of 5-8, having passed through a series of automated gates, which allow free will and unforced movement of the pigs. Around 95% of Danish pigs are now stunned in these group systems prior to slaughter.

2.4.1 Legislation and industry agreements

EU legislation requires that all pigs must be stunned (anaesthetised) before sticking.

2.4.2 Stunning

The pigs are stunned using a mixture of air and CO₂ (approximately 90% CO₂).

A group stunning system for 'group stunning' has been introduced in slaughterhouses in Denmark, which allows free and unforced movement of pigs. In this system, the pigs are gently led to the stunning chamber in groups of five to eight animals, through a passage using automated gates. After stunning, the pigs are tipped out ready for shackling and sticking.

In a modern stunning system, the pigs pass through an automatically controlled gate into a gondola. When the entrance gate automatically closes, the system starts automatically, and the pigs are lowered down into the CO₂ atmosphere where they lose consciousness. When, on its way up, the gondola passes the system's discharge facility, the unconscious animals are tipped out ready for shackling and sticking.

CO, stunning is used in Denmark because it achieves the following:

- Minimum discomfort for the animal
- Group handling, ensuring the natural behaviour of the animals
- Effective system operation
- No use of electric goads (in the group system)
- Improved meat quality •
- Improved safety for employees.

The pigs' exposure to carbon dioxide during stunning must be adequate to ensure the pigs remain unconscious until death via bleeding. Adjustment of the CO₂ concentration and the time through the stunning system focuses on ensuring that the quality of the stunning has the highest priority. Typically, the pigs are exposed to a minimum of 70% CO, within 10 seconds when pigs first arrive in the chamber and a minimum of 90% CO₂ at the base of the chamber. The interval between stunning and sticking is typically 60-90 seconds depending on exposure time and CO₂ concentration and always without compromising on animal welfare.

2.4.3 Monitoring and control

The slaughterhouse carries out daily self-audits of the stunning quality. All relevant personnel have received training in detecting signs of consciousness at the sticking operation and after

bleeding on two parameters (rhythmic breeding and conscious movements). The veterinary control makes at random control of the stunning.

Each slaughterhouse has one or more animal welfare officers. This is normally a slaughter manager.

All employees handling animals from arrival of pigs to sticking have got animal welfare training and they hold a certificate of competence.

2.4.4 Summary

General

The industry considers the use of CO₂ to offer the most welfare friendly stunning method. The replacement of electric stunning with CO₂ stunning has led to a great reduction of the PSE frequency and a reduced occurrence of blood splashing and broken bones.

Blood splashing

With electrical stunning, blood splashing appears particularly in loin and ham, as a result of rupture of blood vessels. CO_2 stunning has led to a 75% reduction in the amount of blood splashing compared to that experienced in electrical stunning. Also, the risk of broken bones following application of the electrical stun is eliminated when using the CO_2 method.

PSE frequency

The PSE frequency in Danish pork is extremely low. The main reasons behind this development are that:

- Pigs with stress sensitive genes have been removed from the breeding system
- Transport of pigs to the slaughterhouse and lairaging of pigs is organised as considerately as possible
- Pigs are CO, stunned
- Pigs are rapidly cooled after slaughter, so the rate of the pH decline is reduced.







Slaughter

Chapter 3 covers the slaughter of pigs and commences with a description of the hygiene conditions at the abattoir and training of slaughterhouse personnel. Personnel involved in cutting and boning also receive hygiene training. All processes from the sticking of pigs to chilling of carcases are described in detail linked to the guidelines followed by personnel at the abattoir.

3.1 Background

The process of slaughtering pigs is carried out in a fairly uniform manner at the slaughterhouses in Denmark. This is due to the commitment to common quality objectives over a long period of time.

As a rule, only gilts and castrates are used for fresh meat. Entire males are used for special products where the risk of boar odour is not a factor. The slaughter of sows takes place on special slaughter lines but does not differ significantly to that for other categories of pigs.

Hygiene and food safety during the entire slaughtering process is based on a self-audit programme linked to HACCP principles (Hazard Analysis and Critical Control Points). As regards requirements for documentation, the main slaughterhouses in Denmark have now implemented The Global Red Meat Standard (GRMS). The standard covers both slaughterhouses and cutting plants and the whole production process is fully documented, from approval of suppliers, through the processes themselves, training and sales. The standard primarily focuses on food safety, quality, animal welfare, traceability and environmental matters and the current version is available at **www.grms.org**.

3.1.1 Slaughter process

The slaughter process in Denmark meets the requirements laid down by EU regulations. However, many of the processes used also have their own unique features.

Usually between 400 and 500 pigs are slaughtered per hour on each slaughter line. The slaughtering and cutting of the carcass take place with rind on.

The slaughter of pigs is divided into an 'unclean' and 'clean' section kept separate for reasons of hygiene. In the 'unclean'

section, the pigs are stuck, bled and graded, and the rind of the carcass is treated. In the 'clean' section the carcases are eviscerated, split and then, examined by the Danish Veterinary Service, and finally weighed and stamped.

The process achieves a high hygienic standard due to careful implementation of all operations and effective carcass chilling. All processes are carried out by skilled personnel under careful supervision to meet the demands for quality and hygiene.

Processes in Danish slaughterhouses and a demanding standard of hygiene and effective production control ensure high quality pork products. This objective is also achieved through adherence to a series of detailed industry guidelines (see Appendix 6).

3.1.2 Control

Official control is carried out by the Danish Veterinary Service, which consists of veterinarians and meat inspectors employed by the Ministry for Enviroment and Food. The controls are organised under the auspices of the Meat Control, a department under the Ministry for Enviroment and Food.

The control includes the following:

- Visual inspection of live animals (ante mortem inspection)
- Inspection and approval of carcases for human consumption (post mortem inspection)
- Approval of equipment and facilities
- Routine hygiene control
- Random testing for residues and other substances
- Auditing of the company self-audit systems and HACCP.

On behalf of the Ministry for Enviroment and Food, the Danish Pig Classification Authority controls the weighing and grading of animals as well as the payment to producers. This organisation is also charged with other tasks such as training of the abattoir personnel as well as collection of meat samples for Salmonella control.

In addition, a national programme of screening of pig carcases for Salmonella is conducted.

In addition to the official controls to ensure food safety, all companies have a comprehensive self-audit programme. All slaughterhouses are additionally certified against GRMS or similar certification programmes.

3.1.3 Summary

The uniform structure of the slaughterhouses in Denmark combined with their self-auditing systems and official veterinary inspections ensure that pork from Danish slaughterhouses is approved for human consumption and produced in accordance with the highest food safety standards. All slaughter processes are organised to ensure that high hygienic standards are maintained, and potential food hazards are minimised.

All Danish slaughterhouses are certified against internationally accepted certification programmes for food safety and quality.

3.2 Hygiene and microbiology

3.2.1 Legislation and industry agreements

The control of fresh pig meat for human consumption is carried out in accordance with EU regulations laying down specific hygiene rules for food of animal origin and rules for the organisation of official controls on products of animal origin and residue surveillance.

Slaughterhouse companies have introduced a self-audit programme for hygiene and veterinary residues, and they all meet HACCP requirements as stipulated by the Danish, EU and US authorities (Food Safety and Inspection Service FSIS).

3.2.2 Hygiene and microbiology

Bacteria: Bacteria types

Bacterial count: Bacteria per cm² or per gram meat

The essence of meat hygiene is the prevention of contamination of meat by bacteria and unwanted substances and measures to prevent the growth of undesirable bacteria.

Bacteria may derive from a pig's skin, mouth, throat, stomach or intestine (enterobacteria) or from the surroundings (environmental bacteria). Some enterobacteria are pathogenic (e.g. Salmonella).

It is important to determine which bacteria are present in meat. A single pathogenic bacterium may be dangerous in an environment with a low germ presence, where it may easily multiply, compared to an environment abounding with germs, where it may have greater difficulties in surviving the competition from other less harmful bacteria. Therefore, good microbiological hygiene does not simply depend on a low bacterial count, but also the presence of different types of bacteria may be a significant factor.

The aim of work within hygiene procedures is to reduce contamination of meat and meat products from pathogenic bacteria and to map and control hygiene conditions through the production chain.

The most important measures taken to prevent spread of bacteria are as following:

- Establishment of the health status of pig herds
- Thorough training of personnel in hygiene practice
- High standards of personal hygiene
- Good working routines on the slaughter lines
- Effective and rapid chilling of the carcases.

High standards of hygiene are ensured through extensive self-audit procedures.

3.2.3 Company self-audit procedures

Self-audit

Systematic actions taken by the company to ensure the production of safe products and compliance with regulation.

The self-audit programme is designed individually for each company and covers the following areas:

- Raw materials
- Production



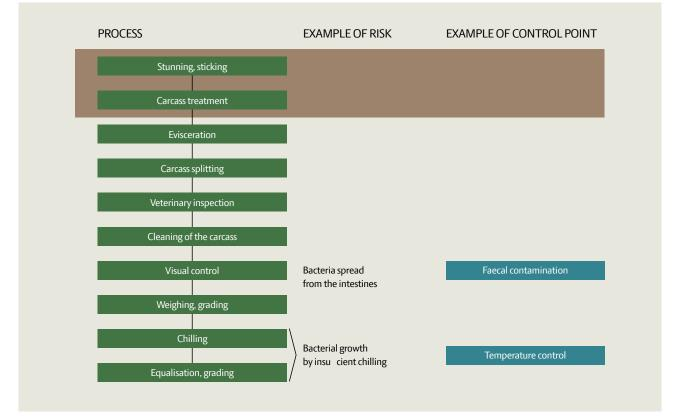
As part of the companies' own self-audit procedures, microbiological samples are taken after cleaning and hygienic procedures have been carried out. These samples are then analysed in the companies' own approved laboratories.

- Finished products
- Cleaning and disinfections
- Personal hygiene.

The self-audit programme is based on GMP procedures and HACCP and the entire programme is audited by the Danish Veterinary and Food Administration and third-party audit including EU-countries and third countries and GRMS.

The HACCP programme is based on the following elements:

- Product specification
- Flow diagrams
- Risk analysis according to HACCP principles
- Determination of controllable risks, Critical Control Points (CCP's)
- Determination of the critical limits for each CCP
- Establishment of effective monitoring procedures for CCP
- Determination of all necessary corrective action if critical thresholds are exceeded
- System testing
- Documentation.



Process flow diagram of the slaughter line with indication of control points.

The companies have carried out these procedures for several years by means of quality management where each company has described its process flow and through risk analysis identified CCP's in the production chain.

Risk

The production environment can result in the risk of contamination from pathogenic bacteria. The most important risks are contamination from pathogenic bacteria.

The Danish pig industry has drawn up a list of possible chemical, biological and physical risks for fresh meat of Danish origin as

well as for various processed products. The companies then use this information to conduct their own risk assessment. Once the processes involving hazards are identified the areas in the production flow are established where risks can be controlled (CCP's). The figure below shows some examples of risks and critical control points in the production chain.

Monitoring of critical control and GMP points

A monitoring procedure is established for each control point, which includes the frequency of monitoring and limits for what is acceptable. Surveillance procedures have been developed so they can be easily integrated in the day-to-day running of the production line.

Procedures are established for the necessary corrective actions to be taken when a fault is identified, as well as clear delineation of individual responsibilities in implementing the HACCP programme.

Testing

To ensure that the critical limits are acceptable, the effectiveness of the monitoring procedures must be tested. The system is mainly controlled by microbiological analysis or visual inspection.

When changing production, or at least annually, the company reviews the risk analysis and the monitoring procedures for the entire production. The continuous updating of the self-audit procedure ensures that the risk analysis is as robust as possible, and the latest knowledge is incorporated in the system.

3.2.4 Official control with self-audit

The Danish veterinary service oversees the HACCP based part of the company's self-audit programme by both pre-arranged and unannounced inspections. During the pre-arranged visits (audits), a systematic review of the programme's individual parts is carried out. Testing of the self-audit programme includes the following:

- Verification of monitoring of the CCPs with critical limits and corrective actions
- Visual inspection of operations and processes
- Verification of discrepancies recorded, and the corrective action taken
- Additional verification tests and analyses.

A detailed report is then compiled containing all relevant remarks resulting from the review of the self-audit programme, including data that verifies the correct function of the CCPs.

The official control ensures that the company's HACCP based self-audit has been carried out and operates as described in the self-audit programme.

3.2.5 Summary

By tailoring the self-audit programme to the specific production conditions in each company, all food safety risks are mapped out and subjected to continuous control. In addition, the independent checks carried out by the Danish Veterinary Service of the companies' monitoring procedures ensure that high standards of food safety are achieved.

3.3 Employee training and motivation

3.3.1 Legislation and industry agreements

By implementing EU regulations on the hygiene of foodstuffs, the companies ensure that all personnel handling foodstuffs receive proper training in food hygiene which is tailored to the tasks undertaken.

3.3.2 Danish Meat Trade College

The Danish Meat Trade College is run as a public institute of education, which offers the slaughterhouse companies a wide range of relevant training courses including hygiene training, and trains people from the whole food industry in Denmark.

3.3.3 Hygiene training for employees

Basic training programmes have been developed to educate all slaughterhouse employees in correct hygiene procedures. The training aims to motivate employees to follow the rules and requirements established both by the company itself as well as the Danish authorities. It is also important that every employee understands the need to consult managers, the Self Audit Manager or assistants, when there are production irregularities or regulations are unclear.

The training must ensure that all employees:

- Understand the necessity of following the hygiene instructions for all work processes
- Realise the importance of good personal hygiene
- Obtain basic knowledge about microbiology, including growth conditions for bacteria, presence of bacteria, contamination of food products, contamination sources and keeping quality of different food products

- Understand the importance of correct working routines reducing the risk of spreading food borne disease
- React adequately in the case of production irregularities.

Operators shall take part in a 1-day production hygiene course soon after their employment.

3.3.4 Summary

Good hygienic practice is a pre-requisite for production of safe food of good quality. It is vital that all employees understand the importance of maintaining good hygiene. The proper training of employees ensures that these principles are understood and thus makes a significant contribution to good hygiene practice in Danish slaughterhouses

3.4 Sticking, bleeding and blood collection



After stunning by $CO_{2^{\prime}}$ sticking and bleeding take place by cutting the carotid arteries without the animal regaining consciousness.

3.4.1 Legislation and industry agreements

The collection of blood from pigs following slaughter is carried out in accordance with the EU regulations laying down specific hygiene rules for food of animal origin.

3.4.2 Sticking

Citrate:

Citrate/citric acid (citrus fruit) has widespread use in the food industry. Citrate prevents the blood from coagulating when it has been collected.

After stunning, a shackle is placed around the hind foot of the pig and the entire animal is hoisted to an upside-down position. Sticking is performed and the animal bleeds without regaining consciousness.

Sticking is carried out in the middle of the throat (behind the larynx), so that both the carotid arteries and jugular veins are cut. The cut itself must be around 4 cm in length in order to allow unobstructed bleeding. During sticking, it is important to ensure that contamination with surface bacteria does not occur as a result of damage to the gullet.

If the blood is to be used in the human food chain, traceability of blood to a batch of carcases shall be ensured.

The sticking is carried out with a knife around 20 cm in length or a hollow knife. The hollow knife is used if the blood is for human consumption. The knife is connected to a container in which blood from around 25-30 pigs is collected. Following sticking of each pig, the hollow knife and tubes are replaced by freshly cleaned and disinfected ones from a special carousel. During the bleeding of the animal, citrate is added to avoid coagulation.

'Show sticking'

Show sticking is a visual system developed to ensure that all pigs have been stuck and bleed before the next step in the slaughtering process begins. The principle behind the system is that two photographs are taken one after the other to detect whether or not blood continues to flow. If the system cannot detect blood, this triggers an alarm which stops the production line so that the operator can check that correct sticking has been carried out.

3.4.3 Bleeding and blood collection Blood, approved for use in the human food chain

Both the containers and collection equipment are disinfected with steam or hot water (82 °C) before use.

Some of the approved blood is used in the production of meat products. The rest is centrifuged and separated into plasma (around 60%) and haemoglobin. Plasma and haemoglobin are supplied either chilled at a maximum of 3 °C or frozen. The plasma is frozen in a fine ice machine at -35 °C. A roller is used to remove the plasma in flakes, which are then packed and stored in a freezer. The haemoglobin is cooled to a maximum of 3 °C.

Blood plasma is sold as a supplement for food products. The haemoglobin (red) is used for other purposes such as feed for mink animals.

Non-approved blood

Blood, from pigs, that has not been approved for use for human consumption is collected in containers and used in e.g. animal

feed products under special conditions, i.e. the feed must be hygienically extracted.

3.4.4 Control

The slaughterhouse checks the CO₂ facility every day (always at the start of production) to ensure that sticking of the pigs is correctly performed. This is a part of the company self-audit procedures.

Each batch of blood for human consumption is approved by the Danish Veterinary Service. Only when all the animals from a batch have been approved may the blood taken from these animals be formally approved. In all other cases, the whole batch is discarded or used in animal feed production.

The whole process is subject to continuous bacteriological control.

3.4.5 Summary

Correct sticking ensures that the animals are killed quickly and around 50% of the animals' blood is drained through the cut made. Correct sticking also contributes to improved keeping quality, which can be impaired as a result of blood flowing from meat surfaces and fat at later stages of production.

Proper identification of matching carcases and blood ensures that only blood from approved carcases is used in products for the human food chain.

3.5 Carcass treatment

The treatment of carcass includes scalding, dehairing, singeing, scraping and cleaning, which is known as the 'unclean' section of the slaughter process.

3.5.1 Legislation and industry agreements

The EU regulations laying down specific hygiene rules for food of animal origin state that all pigs must either be skinned or dehaired immediately after sticking.

In addition, Danish slaughterhouses carry out surface treatment based on Danish guidelines for Good Manufacturing Practice in respect of scalding, dehairing, singeing, scraping and cleaning of pigs.

3.5.2 Processes

As the Danish industry sells a number of products with rind on, it is important that the surface of the carcass is properly cleaned and dehaired.

Scalding

After bleeding, the surface of the carcases is scalded.

The scalding must allow the hairs to be removed at their roots. For this purpose, automatic scalding tanks or steam cabinets are used which ensure that all carcases are subjected to the same scalding temperature at around 60 °C. To obtain a uniform process, the carcases in the scalding tanks must be completely immersed in the scalding water, which is continuously circulated.

This process loosens the epidermis, so it can be easily removed. Scalding also loosens the hooves, as well as cleansing the carcases of dirt and bacteria.

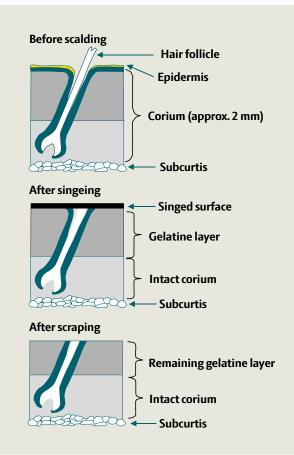


Figure 6: Skin treatment.


Dehairing

The shackles are automatically removed from the carcass before it proceeds to the dehairing equipment.

During the dehairing process, the epidermis is removed, and hairs are also removed at their roots. This is carried out by pulling the carcass through various revolving metal brushes, which in combination with hot water removes all hairs from its surface.



After dehairing, the carcass is hung on a numbered gambrel, which enables its automatic identification during the whole process until cutting.



Typically, singeing of the carcass takes place in a furnace at 1000 °C for 6 seconds, thus eliminating bacteria, the remains of bristles and other dirt and preparing the surface of the rind for scraping.

Hanging using a gambrel (Identification and grading)

After dehairing, a gambrel, marked with a number or an electronic chip which automatically identifies the carcass through the entire slaughter process, is inserted under the Achilles tendons and the carcass is then hoisted on to an overhead conveyor.

The lean meat percentage is then measured by means of ultrasonics (Autofom) at this stage in the slaughter process.

Singeing

The next stage typically brings the carcass via the overhead conveyor to a singeing furnace at a very high temperature for a few seconds. During singeing, the remaining surface water of the carcass and the water content in the skin evaporates. The heat draws the skin taut due to the denaturing of the collagen fibres in the epidermis, which are transformed into gelatine. The layer of gelatine is softened by the application of water (Figure 6, in the middle) allowing it to be scraped off without damaging the underlying layers. It has been found that singeing removes bacteria, remains of bristles and dirt far more effectively than other methods such as flaming.

Scraping and brushing

After singeing the carcass travels to an automatic measuring station where the position of the lower edge of the forelegs is determined in order to set the scraping and brushing equipment. Three types of processes are used:

- Black coloured scrapers mounted horizontally and vertically to carry out the initial work
- Specially designed brushes to clean the less accessible places
- Movable brushes on a rotating shaft, whose downward movement is dictated by the carcass weight.

During scraping and brushing, the carcass is sprayed with water. The water both cools and cleans the rind and softens some of the gelatine layer (c. ½ mm), which is then removed by the scraping. The hooves are removed by a specially designed tool.

Having gone through the complementary processes of singeing, scraping and brushing, the carcass is then transferred to the next 'clean' stage of production.

3.5.3 Monitoring and control

The appearance and cleanness of the carcass is checked regularly on the day of slaughter by the slaughterhouse, i.e. by re-inspection at the slaughter line and random checking before the chilling process and by the veterinary inspector as part of the meat safety control measures. The control measures also ensure that the carcass has been properly cleaned.

3.5.4 Summary

Effective rind treatment produces an unblemished surface of the carcass, free from hair and dirt and of a high bacteriological standard. The surface bacterial count after rind treatment is normally less than 104/cm².

This treatment used ensures the following:

- Taut and firm surface which is easy to cut (see Figure 6)
- Removal of bacteria and other potential sources of contamination, such as insects
- Undamaged surface free from hairs and other blemishes.

3.6 Removal of intestines and organs

This stage comprises the opening of the carcass, cutting of the fat end and removal of intestines and organs (known as the 'clean' stage of the process).



To avoid cross-contamination during the removal of plucks and other organs, the slaughterhouses have introduced a 'two-knife' system, where all cutting tools are decontaminated in hot water (at 82 °C) between each treatment.

3.6.1 Legislation and industry agreements

The removal of intestines and organs is carried out in accordance with the EU regulations laying down specific hygiene rules for food of animal origin. The regulation specifies that the removal of organs must be completed as soon as possible after stunning and sticking. Organs and intestines must remain in contact with the carcass until the veterinary inspector has completed the meat inspection. If the organs and intestines are separated from the carcass, these must be identified with a number or other identification to enable a link between them and the carcass. No contact is allowed between carcases or organs approved for human consumption and unexamined carcases or organs.

3.6.2 Removal of intestines and organs

The removal of intestines and organs from the carcass is critical to the hygiene standard of the whole process.

During the opening of the carcass and removal of the organs, there is a great risk of bacterial spread if any perforation occurs. It is crucial for slaughter hygiene that spreading of bacteria from stomach and intestine content does not occur during these processes. All processes are performed by specially trained personnel. To avoid cross-contamination, all cutting tools are de-contaminated in hot water (82 °C) between treatments of individual carcases.

Carcass opening

The carcass is opened by opening the belly without cutting through the abdominal wall. Legs are then separated without damaging the musculature. The abdominal wall is then cut through, after which bladder and sexual organs are removed.



A process for the automatic removal of organs has been developed. The plucks and intestines are removed together by a machine and are then separated manually, away from the carcass itself. This procedure removes a burdensome task for the operator and is more hygienic than previous methods.

The carcass opening process is now fully automated at several abattoirs. Besides relieving operators of heavy lifting, the risk of contamination is significantly reduced.

Cutting the fat end

With a rectum loosener, the fat end is cut loose, secured by means of vacuum and pulled out. To avoid contamination, the operator ensures that the fat end is pushed between the legs, so that the fat end is separated from the carcass and no faecal contamination occurs.

Between each operation, the rectum loosener is decontaminated in hot water (82 °C).

The slaughterhouses can also use alternative methods provided that these can be demonstrated to be as effective in preventing faecal contamination.

Removal of intestines

After loosening the fat end, the separation of the legs is completed. The stomach is tipped out of the abdominal cavity onto a viscera tray and the gullet is cut through 2 cm from the stomach in order to avoid spillage of the stomach contents. The stomach, intestines, pancreas and spleen are removed as a single unit and placed on a tray which follows the carcass so that both may be examined simultaneously by the veterinary inspector.

Removal of organs

The thoracic cavity is split open by cutting through the fat and meat over the breastbone, after which the carcass is opened with a saw cutting straight down the breast. After each operation, the knife and saw are cleaned and disinfected in hot water (82 °C).

Flare fat and diaphragm are loosened from the abdominal and thoracic walls before the gall bladder is cut off and the tenderloins loosened. In the Danish process, the pluck consists of tongue, throat, gullet, trachea, heart, lungs, diaphragm, kidneys and liver. The organs are connected by membranes and are from the thoracic cavity. The organs are cut loose so that they only hang from the muscles of the tongue bone. The tonsils are removed undamaged from the palate. The tongue is then cut loose from the jaw and the pluck set is placed on a hook where there is a link whose identification mark is attached to the carcass, so there is a clearly identified link between the carcass and its organs until the veterinary control.

3.6.3 Automated operation using slaughter robots

Loosening the fat end and opening the carcass The carcass opening process is fully automated at several abattoirs at some of the operations. Besides relieving operators of heavy lifting, the risk of contamination is significantly reduced. More development is going on for the future.

The steps are typically in 2020:

- 1. Robot for rectum loosening, opening the thoracic cavity and splitting of legs
- 2. Robot for opening the belly

Removal of intestines

The stomach is manually tipped out of the abdominal cavity to a viscera tray and the gullet is cut through 2 cm from the stomach in order to avoid spillage of the stomach contents. The stomach, intestines, pancreas and spleen are removed as a single unit and placed on a tray which follows the carcass so that both may be examined simultaneously by the veterinary inspector.

Removal of organs

Flare fat and diaphragm are loosened from the abdominal and thoracic walls with a diaphragm loosening tool before the gall bladder is cut off and the tenderloins loosened.

In the Danish process, the pluck consists of tongue, throat, gullet, trachea, heart, lungs, diaphragm, kidneys and liver. The organs are connected by membranes and are from the thoracic cavity. The organs are cut loose so that they only hang from the muscles of the tongue bone. The tonsils are removed undamaged from the palate. The tongue is then cut loose from the jaw and the pluck set is placed on a hook where there is a link whose identification mark is attached to the carcass, so there is a clearly identified link between the carcass and its organs until the veterinary control.

Decontamination of knives used manually and tools in robots

Between each carcass for each operation the knives or tools in robots coming into contact with the carcass are decontaminated in hot water (82 °C).

3.6.4 Control

The veterinary inspectors supervise the removal of intestines and organs to ensure that this process is carried out hygienically. Procedures to minimise the risk of bacterial spread during the removal of intestines and organs are incorporated in the self-audit programme of the slaughterhouse. At the veterinary inspection any faecal contamination is registered on-line. It is the responsibility of the slaughterhouse to make corrections in case decided limits for contamination are exceeded.

If the stomach or intestines are damaged, these are left in the carcass. The carcass is then turned a 180° to ensure that splitting

of the carcass does not take place before examination by the veterinary inspector.

The system is verified through E. coli and Salmonella analysis in fresh meat.

The veterinary inspectors examine the carcass, the intestines, the pluck and the sexual organs of all slaughtered pigs, in accordance with the EU regulations laying down specific rules for the organisation of official controls on products of animal origin intended for human consumption. Any issues arising from the veterinary inspection are communicated to the supplying producer. The link between carcass, intestines and the pluck may only be broken after formal approval by the veterinary inspector.

3.6.5 Summary

The procedure for the removal of intestines and organs and the close follow-up procedures aim to ensure a high level of hygiene with minimal risk of contamination. The low levels of Salmonella and E.coli recorded demonstrate this.

The feedback from the veterinarians to individual producers on the health condition of the pigs delivered allows a rapid response to any disease symptoms in the herd.

3.7 Carcass splitting

This stage comprises the preliminary incision, loosing and sawing of the back of the carcass.

3.7.1 Legislation and industry agreements

The splitting of the carcass by sawing through the vertebrae is carried out in compliance with the EU regulations laying down specific hygiene rules for food of animal origin.

3.7.2 Methods

Most Danish slaughterhouses use an automated carcass splitting process. The long muscle of the back is loosened from the vertebral area before the carcass is split into two sides.

Preliminary incision and loosening

A deep cut is made through the cartilage in the vertebral area from the tail to the top of the neck along the dorsal fin. After this, the so-called 'flat bones' are loosened on both sides. The tools must be disinfected in hot water (82 °C) between each carcass. At several slaughterhouses, loosening is carried out by a loosening robot.

Splitting

An automatic saw splits the vertebrae from tail to snout. Before the carcass is split, the length of the pig is measured so that the sawing can be carried out without damaging the muscle. Intact muscles are important to ensure good meat quality and keepability. After each operation, the saw is automatically sterilised in hot water (82 °C).

3.7.3 Control

The veterinary inspectors carry out an examination of the carcass, the spinal cord and head. The slaughterhouse assesses the quality of the process by systematically registering any faults.

3.7.4 Summary

The process of splitting carcases aims to leave the meat and membranes undamaged. If the processes are carried out incorrectly, this will have major implications for the microbiological standard and quality of the meat.

3.8 Post slaughter inspection (official veterinary inspection)

This stage comprises inspection of carcases carried out by the Danish Veterinary and Food Administration in accordance with the EU regulations laying down specific inspection rules for products of animal origin.

3.8.1 Legislation and industry agreements

EU regulations require that all parts of the animal must be examined immediately after slaughter to ensure that the meat is suitable for human consumption. Organs, intestines, head and tongue must either be marked so that their connection to the carcass is clear or be in proximity. When the official inspector has approved the carcass and these other parts, they can then be processed separately from the carcass. The same procedure applies to the brain, spinal cord and flare fat.

Meat declared unsuitable for human consumption must not come into contact with any meat approved for the human food chain.

3.8.2 Detailed inspection

The post-slaughter inspection is divided into the following three areas:

- Inspection of carcass and head
- Inspection and palpation of intestines and organs, with incisions into some organs and lymph nodes, where necessary
- Supplementary inspection of specially designated carcases.

Inspection of the carcass

The official inspector examines the carcass for evidence of disease, injury or any other factors, which may render the carcass unfit for human consumption.

On the slaughter line, the veterinary inspector visually inspects the carcass or examines it by cutting into relevant areas. If the veterinary inspector concludes that the carcass should be subjected to further examination, it is transferred to a separate meat inspection rail.

Observations by the official inspectors are recorded either electronically by linking to the gambrel number or by a label attached to the carcass, based on a standard coding system. During weighing, the label is removed, and the code and remarks are recorded together with the gambrel and producer supply number.

In addition, a sample from the diaphragm is removed from each pig for examination for trichinae. Trichinae have not been found in Danish pork since 1929.

Inspection of intestines and organs

The official inspectors examine and may cut into organs and lymph nodes, according to procedures laid down by the Danish Veterinary and Food Administration or the slaughterhouse. If pathogenic changes are observed, no cuts are made at this stage, but the carcass and organs are immediately transferred to the separate rail for supplementary meat inspection. This prevents any contamination of other meat.

If the official inspector decides that organs or intestines should be subject to further examination, these are taken with the carcass for laboratory testing.

Supplementary inspection

If additional examination is necessary prior to formal approval of the carcass, intestines and organs, the carcass is transferred to a separate area where the official inspector carries out a more detailed examination. Carcases with intestines damaged during their removal are also re-examined, at which point the organs are removed under increased hygienic conditions. The official inspector then decides whether the carcases can be approved for human consumption.

When the official inspector has approved the carcass, the pluck set and intestines are taken to a special area of the factory where they are processed.

3.8.3 Visual control

American authorities have approved Denmark's introduction of so-called visual meat control at slaughterhouses that export to the US.

Visual meat control means that as regards slaughter pigs, incisions no longer need be made in the lymph glands or that the heart must be opened. This makes meat controls more efficient and limits the spread of a number of bacteria. It is assumed that the pigs are raised indoors under controlled conditions.

3.8.4 Summary

The Danish Veterinary and Food Administration is responsible for examination and approval of all carcases, intestines and organs to ensure that all Danish pork and pig meat products are suitable for human consumption in compliance with the requirements of EU regulations.

The official inspectors also register information on any injury or disease symptoms. These remarks are communicated to the producer together with payment details. The producer is therefore given early warning of any risk of disease and may then take preventative action before a significant problem develops in the herd. If further investigation is needed, the carcass and organs are taken aside for closer examination. In this way, the official inspector can carry out a thorough examination of the carcass without any risk of cross-contamination.

3.9 Cleaning

This stage comprises cleaning of the carcass before weighing and grading.

3.9.1 Legislation and industry agreements

EU regulation concerning weighing, grading and reporting of market prices determine how to clean the carcass before weighing and grading the carcass.

3.9.2 Removal of brain and spinal cord

Immediately after the veterinary inspection, the spinal cord and brain are removed. The spinal cord is typically removed only if requested by customers and then with a special tool or suction apparatus.

3.9.3 Removal of flare fat

During the opening of the carcass, the flare fat is loosened. Before weighing, the flare fat is extracted, and remnants are trimmed off or removed with a steam suction apparatus.

3.9.4 Control

Danish legislation allows the removal of brain, spinal cord, and flare fat from the carcass before weighing.

The Danish Pig Classification Authority ensures that the brain, spinal cord and flare fat have been correctly removed from the carcass before weighing.

3.9.5 Summary

The process ensures that carcases are properly cleaned and prepared for further processing.

3.10 Weighing, grading and Health Marking

This stage comprises weighing, registration of coloured hair follicles, grading for lean meat percentage, marking of the carcass and payment to the pig producer.

3.10.1 Legislation and industry agreements

The Danish Pig Classification Authority:

Controls the slaughterhouses' weighing, grading and payment for pigs. All slaughterhouses that slaughter more than 200 pigs per week are subject to supervision by the Grading Control authority.

The weighing and grading of slaughter pigs is carried out in accordance with relevant EU regulations. The lean meat percentage is determined by objective measurement of the thickness of fat and meat, using measuring equipment approved by the EU Commission.

The health marking of pigs is performed in accordance with the EU regulations laying down specific rules for the organisation of official controls on products of animal origin intended for human consumption.

The Danish Pig Classification Authority is responsible for the control of the weighing, grading and payment to producers, on behalf of the Ministry for Environment and Food.

Only operators that have been approved by the authority may weigh and grade the carcases. The procedures for supervising the operation of classification equipment were drawn up in co-operation with the Danish Meat Research Institute, Danish Technological Institute. These procedures also incorporate the Danish pig industry's guidelines for weighing, grading and payment for sows.

3.10.2 Weighing

The slaughter weight is defined as the weight of the warm carcass, including head but without intestines, tongue and organs. The weight is recorded at the slaughterhouse no later than 45 minutes after sticking. Some abattoirs have dispensation to leave the organs in the carcass before weighing. Corrections are then made prior to weighing.

On weighing the carcass, the supplier number is linked to the number of the gambrel, with any observations by the veterinary inspector, as well as slaughter number (no. of slaughtered pig on that specific day). In addition, the date, the time and any pigs with coloured hair follicles are registered. Pigs with coloured hair follicles account for less than 1% of the total number of pigs slaughtered and are not used for rind-on products.

3.10.3 Grading

In Denmark, the classification of pigs serves the following two purposes:

- Fair payment to the producer for the pig delivered
- Grading of different carcases.

The lean meat percentage in pigs is automatically measured after dehairing, if Autofom equipment is used.

Grading with the Autofom system

Autofom calculates the meat and fat content of the carcass based on ultrasonic measurements. The measurements are performed by 16 transducers mounted on a channel over which the carcass passes immediately after it has been transferred to a gambrel.

Grading with Aurofom has following benefits:



Autofom calculates the meat and fat content of the carcass, based on ultrasonic measurements. The measurements are performed by 16 transducers mounted on a channel over which the carcass passes once it has been transferred to the gambrel.



The carcass is stamped automatically with an EC Health Mark. In addition to the special oval EC Health Mark, a coded date mark is applied to the carcass, which is used in the quality control system, for example, to establish product shelf-life.

- Measurement precision is high
- High operational reliability
- Minimal wear and tear (no movable parts)
- Non-destructive measurement
- Very high capacity (over 1,300 carcases per hour).

3.10.4 Marking

The carcass is automatically stamped with an EC health label, a trade grading mark and sub-grade mark. The carcass is branded at an independent marking station.

One EC health label is applied to each carcass. If the carcass is cut into half carcases or smaller cuts, each cut must be branded with the EC health label. In addition to the oval EC health mark, a coded week and day mark is applied to the carcass, which is used in the quality control system of the company to establish product durability.

3.10.5 Salmonella screening

The slaughterhouse collects random samples from all herds delivering over 200 pigs per year to carry out tests for presence of Salmonella antibodies. The number of random samples is determined by the number of pigs produced. Carcases to be tested are automatically selected. After grading and marking, a meat sample of 10 g is collected and placed in a special container with a label that clearly identifies the supplier of the carcass. The sample is frozen down and when thawing out the meat juice is analysed for presence of Salmonella antibodies.

3.10.6 Payment

The payment is made to the farmer based on weight and lean meat percentage.

When receiving payment, the producer also receives data on weight and lean meat percentage for each pig delivered, infor-mation regarding any presence of coloured hair follicles and any observations by the veterinary inspector. The results of the Salmonella testing are also conveyed to the producer in order that both the producer and the pig adviser may be kept aware of the Salmonella status of the herd.

3.10.7 Control

The weighing and grading of carcases is carried out by personnel specially trained by the Danish Pig Classification Authority.

The companies must follow the operational control procedures for Autofom laid down by the authorities. These are monitored on a continuous basis, with a view to rectifying faults that occur. In a situation where the equipment breaks down, the approved operators are able to classify the carcases manually.

The Danish Pig Classification Authority supervises the weighing, grading and payment to the pig producers through random control procedures and also analyse the classification data on a weekly basis. Any faults in the Autofom or manual equipment are rectified as soon as possible.

3.10.8 Summary

Classification data is used to identify which carcases and cuts are suitable for products. This enables the slaughterhouses to meet detailed customer specifications regarding size, meat content and so on. Payment is made to the producer based on weight and lean meat percentage. The system encourages a more uniform weight and, therefore, size of cuts as well as a high meat percentage.

3.11 Chilling

This stage comprises the chilling and equalisation of carcases before cutting.

3.11.1 Legislation and industry agreements

According to EU regulations laying down specific hygiene rules for food of animal origin, the inner temperature of a carcass must be no more than 7 °C after equalisation.

3.11.2 Chilling and equalisation

Carcases are normally chilled in specially developed chilling tunnels.

Process time, air temperature and air rate of the chilling process all affect meat quality. The beginning of the chilling process is of particular importance for the meat tenderness. The chilling aims to reduce the inner temperature slowly at the beginning of the process. The chilling typically takes place at approximately -20 °C with average airflow of 3 m/s maximum. The method ensures an effective chill without the risk of cold shortening, as laid down in the industry meat quality guidelines (see Appendix 6).



From the chilling tunnel the carcass is then moved to an equalisation chamber (3 – 5 °C). The temperature difference between the centre and the surface of the carcass is equalised until the overall temperature falls below 7 °C. Carcases are usually chilled and equalised within 16 hours following slaughter.

3.11.3 Equalisation

From the chilling tunnel, the carcases are transported to an equalisation room (<7 °C). The temperature difference between the centre and the surface of the carcass is equalised so that the temperature in the whole carcass is less than 7 °C. In Denmark, carcases are usually chilled and equalised within 16 hours after slaughter. The typical temperature is 5 °C.

The air current is distributed with permeable air socks, so a more effective process is obtained. Also, condensation on ceiling, pipes and walls is avoided and a potential source of contamination is eliminated.

When transferred to the equalisation room, the carcases are automatically sorted on the basis of data provided from the Autofom measurements, carcass weight and pig provenance. The carcases are held in the equalisation room until cutting.

3.11.4 Control

Information on time and temperature conditions is recorded during the chilling process. The temperature in all chilling and boning rooms is measured and automatically registered every half hour. In case of a rise of temperature, an alarm is activated in order that the necessary corrective actions may be taken immediately.

The slaughterhouse checks data recordings of the chilling room temperature at least once a day. As a minimum, the product temperature is measured when meat is despatched.

3.11.5 Summary

The chilling process employs a rapid cooling of carcases without impairing the quality of the meat through cold shortening. Rapid cooling also reduces the rate of the pH decrease and thus minimises the risk of PSE, as well as limiting the risk of microbial growth. The system also limits the possibility of contamination by condensation in the surrounding environment.





Cutting and boning

Chapter 4 covers the cutting and boning of car cases. These two processes require highly skilled personnel producing several hundred standard cuts. It focuses on sorting and primary cutting as this serves as basis for specialised products. Finally, packing, wrapping and, where appropriate, freezing of the finished products is also described.

4.1 System



The companies are responsible for the quality of the meat cutting process. It is the responsibility of each manager to ensure that all products meet specified quality standards and remain free from foreign bodies.

4.1.1 Cutting rooms

The cutting and boning of carcases are performed either at the abattoir where the pigs have been slaughtered or at a separate cutting plant.

The further processing of carcases usually consists of the following procedures:

- Sorting
- Primal cutting
- Boning
- Packing and labelling
- Deep freezing, cooling and dispatch.

In contrast to the slaughter process, which is highly mechanical, these processes are less uniform and still largely based on manual systems. This factor has considerable bearing on the factory design, the organisation of the production floor, quality control and especially the skills of the personnel involved.

With support from the DMRI Technological Institute and the Danish Meat Trade College, all Danish slaughterhouses have a cutting and boning operation based on highly skilled operators, who cut and trim Danish pork in modern hygienic facilities to high standards.

4.1.2 Foreign bodies

Any matter, which does not form part of the product specification, is regarded as a foreign body. This may be cartilage, sinew or bone remnants, as well as tags or other items accidentally entering the meat.

The risk of foreign bodies entering the production chain can be minimised by preventative measures, veterinary inspections and system testing. All production personnel must wear special clothing provided by the management and may not wear watches or jewellery or similar items.

Quality requirements are specified for all working procedures and all personnel receive full training. For example, all cuts of deboned meat must be free from cartilage and bone fragments if specified in the cutting specification. The factory has all necessary tools at its disposal and is responsible for their maintenance, as defective equipment may present a risk of contamination.

The company is responsible for overall quality control of the meat cutting process. It is the responsibility of each manager to ensure that products are of the specified quality standard and free from foreign bodies. Additional control and testing of the systems are described below (see 5.4).

In collaboration with customers a wide range of initiatives has been implemented to reduce the risk of foreign materials.

4.1.3 Food safety

Primal cutting and deboning must conform to the EU requirements for the hygiene of foodstuffs and the specific hygiene rules for food of animal origin to ensure an unbroken cool chain as well as overall hygiene levels. The company self-audit programme requires constant temperature recording in the chill rooms. Working procedures are also organised to ensure that carcases and cuts only leave the chillers for further processing.

4.2 Cutting

This stage involves the cutting of the half carcases into primal cuts - shoulders, middles and legs.

4.2.1 Legislation and industry agreements

The EU regulations laying down specific hygiene rules for food of animal origin specify temperature requirements for carcases before delivery to a cutting plant or being sorted for further cutting and boning on site. Before cutting, the carcases must have an inner temperature of less than 7 °C.

In addition to this, each company has detailed product specifications outlining the requirements for product quality and processing (including the necessary hygiene requirements). Product specifications are often developed in collaboration with customers.

4.2.2 Sorting

Both the carcases and the major cuts have been measured on the slaughter line for lean meat percentage and fat depth. Based on this data, the carcases are automatically sorted in the equalization rooms. Carcases with similar quality properties are collected on the same rail. This way of grading of the carcases ensures that particular raw materials are used for the most suitable products.

Based on the data collected, production lists are drawn up for cutting and boning on the following day.

During the slaughter process, veterinary inspectors examine each carcass. The carcases that have been taken aside for further examination (e.g. laboratory analysis) by the veterinary inspector or own control are specially marked and placed in special sections in the chiller. These will only be released when the final laboratory results are available, which authorise use of the meat for further processing.

4.2.3 Primal cutting

Primal cutting usually means dividing the carcass into main cuts: leg, loin, belly and shoulder. The cuts may be boned and processed according to customer specifications.

Primal cutting involves the following processes:

- Removal and trimming of the tenderloin
- Laying down the carcass and removal of head and hind toes at the joint
- Splitting the carcass into three parts
- Splitting of the middle into loin and belly.

All cutting must be precise and clearly defined. Laying down the carcases on conveyor belts and use of automated saws considerably enhances the cutting process as well as easing the workload for operators.

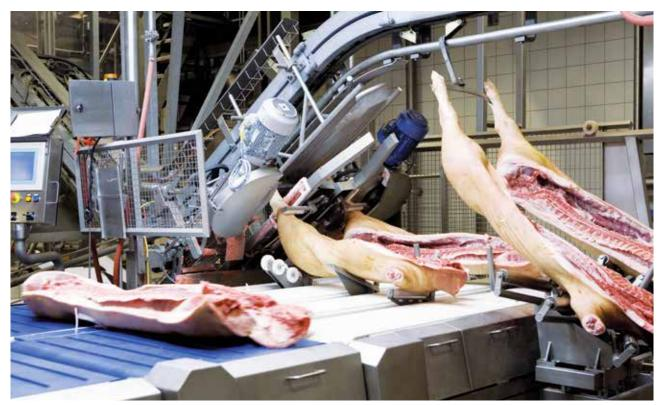
Removal and trimming of the tenderloin

When the carcass is originally opened, the tenderloin is loosened. The tenderloin is then removed from the abdominal cavity immediately after the carcass leaves the equalisation room. It is then trimmed and vacuum-packed, and dispatched for final packaging, cooling or freezing.

Removal of head and hind toes

The two halves of the head are cut off at the neck joint without the neck jowl.

The two half carcases are automatically lowered onto a conveyor belt. The hind toes are sawn off at the highest point on the hock right through the heel bone. A correctly sawn-off hind toe leaves a "star" on the cutting edge.



The two half carcases are automatically lowered onto a conveyor belt, after which the hind toes are sawn off.

Splitting the carcass

The half carcass is split in three parts by a fully or partly automated process. To achieve maximum precision, laser light is used to ensure correct placing of the carcass prior to sawing and cutting into primal cuts, the fore-end, middle and leg. Circular saws are used which can cut through both meat and bone.

The shoulder is removed with a vertical cut perpendicular to the longitudinal axis of the far side of the fore knuckle of the pig (around three joints from the breastbone). The neck jowl is removed according to specification and customer demands, trimmed and sent for further processing and packing. The shoulder is sent on either as a whole or is further split into a boneless collar and shoulder. The boneless collar is cut off with or without the neck bone depending on the final product. The shoulder with hock is sent on for boning and processing. Alternatively, the complete fore-end may be sent for boning.

The leg is removed with a vertical cut perpendicular to the side where the tailbone and the aitchbone join. The tailbone, groin meat and groin fat are cut off (round cut) and the leg is then dispatched.

From the middle, the rib-top is sawn off by sawing through the ribs.

Splitting of the middle

For certain products, the middle is split into loin and belly by a vertical cut along the line of the back so that the first rib (measured from the fore-end) is 4 cm long and the last rib is 7.5 cm long measured from the inner side of the head of the ribs. None of these measures may vary more than 0.5 cm.

4.2.4 Dispatch

Cuts for dispatch are normally transported on rails and hung on 'Christmas trees'. They may be shipped in chilled containers as fresh products for export but usually they are sent for deboning.

On the day of dispatch, the cuts must be no more than four days old, calculated from the time of slaughter. At dispatch, the temperature must not exceed 7 °C. The products must not be exposed to any temperature increases, which may cause condensation on the meat.

4.2.5 Control

Carcases are inspected visually before cutting. If defects are observed, the carcass is taken aside for further treatment. Control is usually carried out by personnel who have been given special training.

The temperature in the chillers is continuously monitored as part of the companies' self-audit programme. An alarm system is activated, if the temperature exceeds 7 °C in the chillers and 12 °C in the production area. The chillers are specially cleaned to ensure optimum hygienic conditions.

The manager is responsible for ensuring each cut meets detailed specifications. In addition, the companies' quality controller carries out random tests to ensure that the work is carried out to specification.



Cuts for further delivery are hung on a 'Christmas tree'. The hanging rails can be adjusted vertically to ensure that the cuts are hung properly.

A specialist company is usually appointed to take charge of the cleaning and, as part of its self-audit procedure, is responsible for the daily control before the production starts. In addition, the company itself re-checks the cleaning before production starts, which is documented. The Danish Veterinary Service



Cuts for further delivery are moved into cold storage or directly onto transport vehicles. The temperature must not exceed 7 °C.

makes random checks of cleaning, hygiene levels and other procedures.

4.2.6 Summary

Sorting of the carcases according to weight and lean meat percentage ensures that they are used for the most suitable purpose. Following that, detailed product specifications combined with sophisticated cutting equipment delivers a product which is closely aligned to customer demands. Automated sorting and cutting also provide a rapid process flow, allowing the meat to be rapidly shipped on to chillers for further processing.

Good temperature control and a carefully controlled cleaning regime inhibit bacteria growth and maintain a high hygienic standard.

4.3 Boning

Much of the pig meat exported from Denmark is in the form of boneless cuts. These may either be standard cuts or cuts tailormade to customer specifications and include legs, shoulders, loins and bellies. The uniformity and consistency of Danish pig meat is recognised in many markets. It is linked partly to the basic properties of the raw materials, and partly to the high standards of butchery carried out in modern hygienic facilities.

4.3.1 Legislation and industry agreements

The requirements in the EU regulations on the hygiene of foodstuffs and the hygiene rules for food of animal origin are observed by the Danish slaughterhouse companies.

4.3.2 Boning process

After the initial cutting process, the products are then moved to the boning section, sometimes via a buffer chiller stock.

The production is organised to ensure that all cuts are boned and finished in strict chronological order.

In the boning section, cuts are weighed and then placed before each operator. Each product is given a detailed specification with an accompanying work description in line with customer requirements. Product specifications and working descriptions are drawn up as part of internal company rules, specifying all quality aspects of the required boning process.

Where quality deviations are identified or if a product has fallen on the floor, it must be submitted for re-inspection, while the workstation and tools must be cleaned and disinfected.

Once the cuts are trimmed to product specification, they are either placed in boxes or loaded onto a Christmas tree and immediately moved on to the next stage of production or shipment, thus avoiding any unnecessary rise in temperature.



Detailed specifications exist for all cutting and de-boning procedures. The specifications ensure uniformity and may be adjusted in line with customer demand.



At the re-inspection procedure, any segregated or discarded cuts are examined and subsequently returned or sent on for alternative types of production. All trimmings must go for rendering. Only experienced personnel may carry out the task of re-inspection.

In addition to the requirements of the EU regulations, each company has its own procedures for cleaning of cutting tools. Tools are normally replaced several times daily, according to requirements, in order, to avoid contamination between particular production batches.

4.3.3 Re-inspection

At re-inspection, any segregated or discarded cuts are examined and subsequently returned or sent on for alternative types of production. All trimmings go for rendering or further processing for animal feed. Only experienced personnel are used for the task of re-inspection.

The control, which takes place at the end of the conveyor line in the boning room, may require further trimming to meet the requirements of the product specification or removal of any bone fragments still present.

After boning and trimming, the meat is weighed and stored in a buffer chiller, where it is sorted either for packing or further processing.

4.3.4 Control

The temperature in the chiller is continuously monitored as part of the companies' self-audit programme. An alarm system is activated if the temperature exceeds 7 °C in the chill room or 12 °C in the production areas.

In each section, the manager ensures that products meet the agreed specification. The control frequency and number of butchery faults allowed before corrective actions are taken are laid down in the companies' quality control system. By comparing the weight of the cuts before and after boning, management is able to check whether an individual operator has produced too much waste and that the batch meets the agreed specification.

If it is found that a particular fault cannot be immediately rectified by the operator in question, the product is used for alternative production where the quality demand is met. If an individual operator has committed an unacceptable number of faults, a special training programme is initiated to retrain him to the required standard.

The companies also have a special quality control department carrying out spot checks in the cutting and boning area.

A specialist company is usually appointed to take charge of the cleaning and, as part of the self-audit procedure, is responsible for the daily control before the production starts. In addition, the slaughterhouse company itself re-checks the cleaning procedures daily before production starts, which is documented. The Danish Veterinary Service makes random checks of cleaning, hygiene levels and other procedures.

4.3.5 Summary

By careful temperature control and use of buffer chillers, bacteriological growth is minimised.

Adherence to detailed product specifications has been a major factor contributing to the uniform quality standards achieved by Danish

4.4 Packing and labelling



Finished cuts are immediately wrapped with film after which they are placed in cardboard packing, either by weight or number depending on customer requirement.

This stage comprises requirements for packaging, the types of packaging material used and the labelling of fresh meat products.

4.4.1 Legislation and industry agreements

According to EU regulations on the hygiene of foodstuffs, packaging must be sufficiently robust to provide effective protection of meat during transport and handling, and must protect against contamination by any harmful substances. The packaging used must also ensure that the sensory properties of the meat are maintained.

4.4.2 Packing

Fresh meat from Denmark is dispatched either unpackaged in a refrigeration truck or in a minimum of two layers of packaging.

The inner layer must be an impermeable plastic wrapping, which prevents contamination of the meat and an outer layer of robust packaging material, which protects the meat against physical damage and eases its storage. The outer packaging material may either be cardboard or recyclable plastic boxes. Packaging in direct contact with the meat must be approved as suitable for food products.

Bulk packing

For bulk packing of meat, a plastic film or bag is placed underneath the meat tray, which then automatically tips the meat down into the packaging. The product is then sent for packing in cardboard boxes in an adjoining room. Recyclable plastic boxes are now commonly used. These boxes must be cleaned and disinfected prior to use. Each box is lined with a plastic bag before the cuts are placed in it. The plastic bag is then closed. The boxes are stacked on pallets, which are covered with plastic film before dispatch.

The meat can also be placed directly in plastic boxes suitable for food products, which are stacked on pallets, which are covered with plastic film before dispatch. This requires a special packing area suitable for this, located away from cartons.

Individual packing

Individual cuts are automatically wrapped with film, after which they are placed in cardboard packing, either by weight or number depending on customer requirement.

In addition to hygienic considerations, the strength and stability of packaging material is crucial and strengthened cardboard is therefore used.

Packing formats extending shelf life in chilled condition are widely used.

Examples are:

- vacuum packing of retail and bulk products
- modified atmosphere packing of retail products
- corr-vac packing of bulk products in modified atmosphere

4.4.3 Identification

After packing, the boxes or plastic crates are weighed and labelled with the following information:

- Production plant number
- Company name and address



All cartons are labelled with information about the production plant, the date of packing and storage instructions.

- Product type contained in the carton
- Origin
- Date of packaging and ID-number
- Storage instructions. Storage temperature
- Bar code
- Animal species
- Product No.
- Code No. for product handling information (the meat is fresh or frozen)
- Other code information for other treatment of the product
- Net weight stated in kg

 Identification mark, oval with country code, the ' company's authorisation number and EC mark or other abbreviations similar to the Health mark.

4.4.4 Control

The Danish Veterinary Service carries out random checks to ensure that individual consignments meet labelling regulations.

4.4.5 Summary

By labelling the meat, the company ensures that the requirements specified in the EU hygiene and food regulations are observed and that the meat can be traced back to the company (see 5.5).

By use of different types of packaging and development of new packaging formats, the industry endeavours to meet its customer demands, especially regarding the use of recyclable materials.

4.5 Freezing down and dispatch



Cartons for freezing are stacked on pallets, at a short interval from one another, to enable rapid and effective freezing down of the meat.

After packing, the fresh meat is either stored in a chiller or frozen down before dispatch. External cold stores are often used for freezing and for cold storage below -18 °C. The slaughterhouse organizations have a contract with the individual cold store companies.

4.5.1 Freezing Down

If products are to be frozen prior to dispatch, this takes place in a freezer/freezing tunnel at a temperature of -30 °C or lower and at a high air speed to reach the required temperature of -18 °C or under as rapidly as possible.

Boxes are stacked on pallets at a distance from each other (with separating layers) so that air can circulate between the boxes. The loaded pallets are then driven into the freezer where they are frozen down until they have reached the necessary storage temperature.

4.5.2 Dispatch

The fresh meat is either stored in a chiller where the temperature is 0-7 $^{\circ}$ C or frozen down before dispatch.

Before loading, the vehicle is visually inspected to ensure that the physical condition and hygiene standard is adequate. In addition, it must be demonstrated that the vehicle systems are capable of maintaining the required temperature throughout the period of transport.

After inspection, the consignment is loaded directly on to the vehicle without breaking the cooling chain and then sealed, after which the transport itself can begin. The temperature of the fresh and frozen meat is measured prior to dispatch.


4.5.3 Control

In the chillers, continuous measurement of the room temperature is carried out. In addition, the packaging is checked so as to ensure that both product and packaging reach the customer at the required temperature and quality. The temperature of the product is taken prior to dispatch.

4.5.4 Summary

The cooling and freezing processes applied by the industry are continually reviewed to ensure that all the pork produced by the slaughterhouses has an optimal shelf life.

Maintenance of an unbroken cool chain from the original chilling of the carcass until final dispatch or freezing down of the fresh meat minimizes the risk of bacterial growth, extends shelf life and ensures minimal drip loss.





Cross-functional controls

Chapter 5 describes the cross-functional controls. Food safety involves the whole production chain in Denmark and this chapter begins with a description of the industry's coordinated approach to guarantee the production of safe meat. The approach is based on HACCP principles, by which hazards are identified and controlled along the production chain. Control of pathogenic, zoonotic bacteria including Salmonella, requires detailed review and has been described separately. Factors that influence meat quality are then described and the procedures in place to ensure high quality products at slaughterhouses and cutting plants are shown. Finally, the Danish traceability system, which involves the entire production chain in Denmark, is presented. A number of the control systems cover the entire production chain, from breeding of pigs to the final dispatch of fresh meat. In this Chapter, these so called cross-functional controls are described in more detail to illustrate their broader significance for quality control in the whole production chain of Danish pig meat.

Quality is a crucial factor in the production of Danish pork and in order to guarantee high meat quality, Danish slaughterhouses have implemented product safety controls which ensure that the meat is of uniform quality and fit for human consumption.

The whole Danish pig industry is committed to delivery of safe food. These processes are described in more detail in section 5.1. The control of zoonoses has received major priority in research programmes and is described in Section 5.2.

Several factors influence the quality of pork. These are covered in Section 5.3, while Section 5.4 outlines quality control measures adopted at Danish abattoirs to maintain meat quality throughout the slaughter, cutting and boning process.

To achieve consistent quality, any faults in the production process must be quickly identified. For that purpose, a system for marking and identification has been implemented which covers the entire production chain from farm to delivery to customers. The system of traceability is described in Section 5.5.

5.1 Food safety

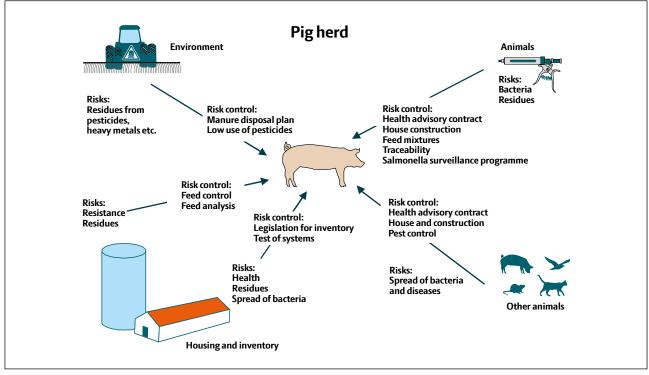


Figure 7: Risk management in Primary Production.

In Denmark, the production of safe food is assured within a fully integrated system. Each stage of production, from breeding through to processing contributes to the delivery of safe meat and meat products.

Most food hazards occur as a result of faults in production, as a consequence of incorrect handling or processing, and can be divided into chemical, physical and biological risks.

5.1.1 Chemical risks: residues

Chemical risks may result from the presence of undesirable residues in meat. Residues may originate either from feed or medicine given to the animals or in some cases from equipment and machinery or simply the production environment itself. EU sets out legislation for the composition of feed. On the basis of current regulations, the Danish Veterinary and Food Administration audits all feed producers and the results are published on a regular basis. In addition, the preparation of industry guidelines, which utilise information from comparative trials, help ensure that pig producers use feed of the highest quality.

Sick animals may only receive medication from a veterinarian or the farmer, provided that the latter has a Health Advisory Agreement with the veterinarian. Use of medication is only allowed following formal diagnosis by the veterinarian and any prophylactic treatment is forbidden in Denmark. By instructing the farmer in correct use of the medicine, the veterinarian ensures that the farmer is aware of the withdrawal period prior to delivery for slaughter. Use of hormones or other growth promoting substances is forbidden.

Danish legislation also requires that buildings and equipment must not be a source of substances harmful to pigs. Strict environmental laws also prevent the possibility of contamination by pesticides or heavy metals. The farmer must also obtain official approval for his slurry disposal plan.

5.1.2 Monitoring of residues

The Danish industry has built up a food surveillance programme to detect the presence of residues in all foods including meat. The following categories of residues are included in the surveillance programme:

- Antibiotics and chemotherapeutics
- Hormones and growth promoting substances
- Pesticides, including dioxins and dioxin-like substances
- Heavy metals.

The surveillance programme is undertaken by The Danish Veterinary and Food Administration which carries out analysis and sampling. The self-audit component is performed by the slaughterhouses. The samples are analysed at the slaughterhouses by approved laboratories.

Antibiotics and chemotherapeutics

For more than 40 years, the Danish Veterinary and Food Administration has conducted a national surveillance of antibiotics and chemotherapeutics in meat in compliance with Danish legislation. The analyses are based on chemical tests of muscle tissue in accordance with EU requirements.

In the last ten years, these analyses have detected minimal presence of residues of antibiotics and chemotherapeutics in



As part of the companies' self-audit system, samples are analysed to detect presence of any unwanted residues in the meat. In the last ten years, the presence of antibiotic residues has been detected at levels close to zero percent of the samples analysed. No presence of hormones has been identified and any presence of pesticides or heavy metal has always been below the permitted MRL's.

the range of less than 0.02% of the samples analysed. In recent years, approximately 20,000 samples per year have been analysed.

If the analyses carried out as part of the statutory surveillance reveal presence of residues above the permitted maximum level (MRL), the result is reported to the District Veterinary and Food Control Authorities, who then assess whether legislation has been transgressed, in which case the producer will receive a fine. A veterinarian visits the herd, usually in company with the local vet and a report on the use of antibiotics is then prepared. Based on this report, the District Veterinary and Food Control Authorities then decide whether the case should be submitted to the police for criminal investigation.

If presence is established above the permitted maximum level in analysis from the self-audit system, the authorities are notified, and a pig veterinarian will visit the herd to discuss improvements. A report is then sent to the producer and the slaughterhouse company, who then determine whether to add the producer to a special list, which entails additional testing of future deliveries.

Hormones

There is a ban in the EU on usage of hormones for growth-promoting purposes. Since 1986, Danish meat has also been analysed on a random basis for presence of residues of hormones. The analyses for various hormones are conducted on samples of muscles, urine, blood and faeces. During the last 20 years we have had only very few findings of hormone in Danish pork.

Pesticides and PCB

The use of chlorine-based pesticides and PCBs (Polychloride biphenyls) by farmers is not permitted, and nor must any such

products be held in areas where food or feedstuffs are being produced.

Since the 1980s, the Danish Veterinary and Food Administration has planned and conducted random tests for residue concentrations of pesticides and PCBs in food – both in animal and vegetable products. The random tests for pigs are performed on kidney fat and for a number of years only trace amounts of pesticides and PCBs have been detected. However, the maximum recommended limits have never been exceeded. Low levels of residues of these substances are still occasionally detected because of their slow biodegradability.

Dioxins

Since 2003, the Danish Veterinary and Food Administration has conducted dioxin analysis in slaughter pigs. Approximately 100 samples are analysed for dioxin per year and so far, there have been no instances where the EU's limits have been exceeded.

Heavy metals

The random tests for residues of heavy metals in meat are undertaken by the Danish Veterinary and Food Administration. Samples of muscles, kidneys and liver are examined for residues of lead, cadmium and mercury and for trace elements of nickel, selenium and chromium.

For a number of years, only a single sample has revealed residues of heavy metals above the Maximum Recommended Level (MRL). The low levels of mercury and selenium have been unchanged in the last many years, while that of cadmium, lead, nickel and chromium has been decreasing.

5.1.3 Physical risks

All extraneous matter such as bone fragments, cartilage, remnants of equipment and labels are regarded as foreign bodies.

Through strict enforcement of product specifications and comprehensive training of employees, the industry works to ensure that pig meat is free from bones, cartilage and other foreign bodies. In addition, all finished products are subject to detailed inspection. Where defects are found, these are rectified, and the working processes are examined, and steps taken to avoid any repeat occurrence.

5.1.4 Biological risks

Disease

Healthy livestock are crucial to production of safe food. Danish farmers seek to prevent transmission of diseases from the surrounding environment, through pest and insect control and by safeguarding the farm buildings against intrusion by predatory animals.

Good housing design and batch or multi-site production systems also help in ensuring high health levels.

Bacteria

The Danish industry implements rigorous controls to prevent the spread of pathogenic zoonotic bacteria. These are described in detail in Section 5.2.

Resistant bacteria

In Denmark, strategies have been implemented to prevent the development of resistant bacteria. This approach led to a ban on the use of the growth promoters avoparcin and virginiamycin and a voluntary ban on the use of all antibiotic growth promoters in Danish pig production from January 2000.



The companies are responsible for control of hygiene and cleaning. Veterinary inspectors take samples from equipment and other inventory from the production lines.

The Danish authorities monitor the development of resistant bacteria by regular analysis of random samples from animals, meat products and the human population (DANMAP).

Trichinella

Trichinella is a parasite (a larva), that lives in the intestine where it multiplies. Humans can become infected through uncooked meat. Trichenella cannot survive freezing and cannot survive in frozen products.

Over the past 85 years, Danish pigs have been systematically examined for trichinella with no trace of the parasite being found. Over the past 20 years, approximately 20 million pigs have been examined each year in that all pigs at slaughterhouses licensed to export have been examined. During the same period, no humans have been infected by trichinella from Danish pork.

On account of requirements from export markets for trichinellafree status, the slaughterhouses test all animals.

Cleaning and personal hygiene

The Danish companies are responsible for the maintenance of hygiene standards during the production of meat and details must be made available to the Danish Veterinary Service.

The Danish Veterinary Service take samples from equipment to ensure that proper disinfection procedures are observed, as well as checking that specific hygienic requirements regarding clothing and personal hygiene are followed.

Comprehensive training programmes ensure that all slaughterhouse personnel learn the importance of personal hygiene as well as the need for prompt intervention if production faults occur.

Slaughter methods

Slaughter techniques used ensure hygienic quality and avoid cross-contamination.

Slaughterhouses are using a system with two knives on the slaughter line ensuring that knives are separately decontaminated in hot water (82 °C min.), thus preventing the spread of bacteria from carcass to carcass.

The rapid cooling of the carcass ensures a critical reduction in bacterial growth. According to the general EU regulations the inner temperature of a carcass must be reduced to maximum 7 °C immediately after slaughter, after which it may not exceed 7 °C. The temperature is maintained at this level by continuous surveillance and use of a buffer cooling room.

Buildings and equipment

Proper design and maintenance of the slaughter lines prevents the risk of introduction of bacteria and foreign bodies from buildings and equipment.

The Danish Veterinary Service checks that the plant is properly maintained and ensures that there is constant production flow, which prevents cross-contamination between various products (e.g. raw materials and heat-treated products) and regular turnover of raw materials.

5.1.5 Risk management

Self-Audit Process

All Danish slaughterhouse companies have implemented a self-audit programme based on HACCP principles, which has been approved and is supervised by the Danish Veterinary and Food Administration, EU, third countries and GRMS.

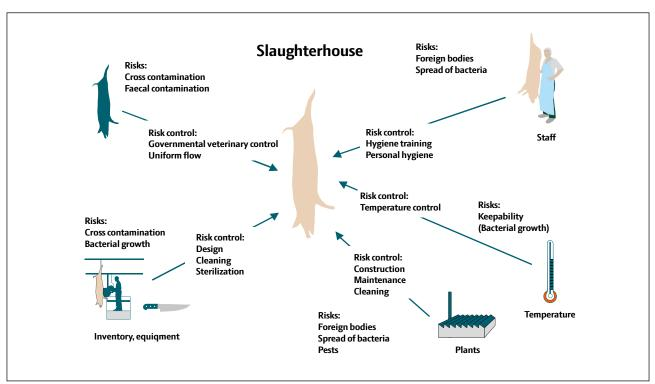


Figure 8: Risk management at the slaughterhouse.

Critical control points (CCP's) along the production chain are identified and described. Monitoring procedures are incorporated into the self-audit programme in order to control all food safety hazards (see 3.2.3).

Approval by the Danish Veterinary Service

Before the commencement of slaughtering, the company inspects the CO_2 stunning facilities and slaughter lines to ensure all is in proper order. The inspection is part of the self-audit programme, which is supervised by the Danish Veterinary Service.

In order to ensure that only meat and offal from healthy animals is used, veterinary inspectors examine live pigs as well as the individual carcass and organs following slaughter. When meat cuts are dispatched from the abattoir, the veterinary inspector also checks that the product specifications have been observed.

5.1.6 Summary

In addition to meeting all legal requirements, Danish companies take additional control measures to ensure the safety and durability of all meat products.

In the last ten years, analyses have detected minimal presence of residues of antibiotics and chemotherapeutics in the range of less than 0.02% of the samples analysed. In recent years, approximately 20,000 samples per year have been analysed. There is a ban in the EU on usage of hormones for growth-promoting purposes. Since 1986, Danish meat has also been analysed on a random basis for presence of residues of hormones. The analyses for various hormones are conducted on samples of muscles, urine, blood and faeces. During the last 20 years we have had only very few findings of hormone in Danish pork.

5.2 Salmonella action plan for pigs and pig meat

5.2.1 Legislation and industry agreements

The Danish Veterinary and Food Administration in collaboration with the industry have established a Salmonella Action Plan for pigs. The action plan has been revised and improved several times since its start in 1993. The Salmonella Action Plan is supplemented by industry regulated initiatives.

5.2.2 Zoonoses

Zoonoses are diseases that can be transmitted between animals and humans. Food of animal origin is one of the sources of contamination when humans are infected with zoonotic diseases. Several bacteria can be transmitted by food products to humans and result in infection; a typical example is Salmonella.

A changing production environment, preservation methods and eating habits can result in changing conditions for the spread of Salmonella.

The Danish pig industry has established a comprehensive action plan for the monitoring and control of Salmonella.

5.2.3 The Salmonella surveillance programme

In co-operation with the Danish Veterinary and Food Administration and the Danish pig meat industry, an action plan for the reduction and control of Salmonella among pigs and in fresh pork has been implemented.

The action plan comprises the surveillance of finishing herds delivering more than 200 slaughter pigs per year. On the basis of this monitoring, finishing herds are divided into levels 1, 2 or 3. The action plan also prescribes that level 3 herds must be slaughtered separately. The monitoring of fresh pork and the rigorous salmonella programme at the slaughterhouses are also laid down in the action plan. In addition, all breeding and multiplier herds are monitored by monthly blood tests. Sow herds selling weaners to finishing herds designated as level 2 and 3 will be reported and it will be assessed whether samples should be taken.

All pig herds are assigned a salmonella status (A, B or C) based on findings of salmonella or antibodies in the herd.

5.2.4 Prevention of Salmonella problems in herds

In co-operation with government research establishments, the Danish pig meat industry has conducted extensive research into factors which are critical to the growth and spreading of Salmonella. The aim is to implement measures which prevent or reduce the occurrence of Salmonella.

Feed

All feedstuff companies must produce Salmonella-free feed. All ready-mixed feed from feeding mills, therefore, must be heat-treated. In accordance with the EU's hygiene regulations for animal feed, a substantial part of the controls is in the form of self-audits. The Danish Veterinary and Food Administration focuses particularly on process controls at the feed mills.

Research has shown that home-mixed feed and fermented liquid feed generally offer better protection against Salmonella contamination due to the effect of the feed on gastrointestinal health. When the occurrence of Salmonella must be reduced in a herd, it is recommended that the above-mentioned feed is used rather than heat-treated ready-made feed.

The addition of very small amounts of organic acids (e.g. lactic acid) in feed can also reduce the occurrence of Salmonella in pigs probably because of the effect on microbial conditions in the intestines.

Transmission between animals

"All in - all out" management or 'batch production', with disinfection between each batch of pigs, minimises the risk of Salmonella transmission between groups of animals. This form of production, therefore, is very effective together with other salmonella-reducing initiatives.

Declaration of Salmonella status

All producers are obliged to provide information on the Salmonella status of their herd. When selling live animals, the following information must be provided:

- Salmonella level of finisher herds for the past three months
- Salmonella Index of breeding and multiplying herds for the past six months
- Salmonella-status (A, B or C) for all pig herds
- Possible findings of Salmonella detected in faecal samples (any herds).

5.2.5 Prevention of Salmonella at the abattoir

Salmonella exists in the digestive tract of the pig (the mouth, throat, stomach and intestines).

The risk of bacteria spread at the slaughterhouse is great at the stage when the stomach and intestines are removed from the carcass. To counter this, a series of preventative measures have been taken at Danish slaughterhouses.

The slaughterhouses ensure that the slaughtering processes and procedures are optimised so that the risks of transferring Salmonella to the carcass are minimised. This includes the disinfection of all equipment in 82 °C hot water. A hand-held steam and suction device removes visible signs of faecal contamination.

Slaughter of pigs from Salmonella infected herds

Slaughter pigs from salmonella infected herds (level 3, c.f. 5.2.8) are transported separately from other pigs to the slaughterhouse and also slaughtered under strict hygiene conditions. In addition, splitting the head of the carcass is not performed in order to avoid contact with the oral cavity and throat. Plucks from level 3 pigs are condemned or heat-treated since they may not be used for ordinary consumption.

Random samples from level 3 carcases are taken to check that slaughtering hygiene is satisfactory. A cabin has been developed where carcases from level 3 herds after dressing are sprayed with 82 °C hot water for 15 seconds. This is effective in significantly reducing occurrence of Salmonella on the carcass.

Fresh meat surveillance

The slaughterhouses take daily samples from five carcases to check for Salmonella. The results are calculated on an on-going basis and if there is more than one positive sample within an eleven-day period, the slaughterhouse must explain the reason.

The Salmonella Action Plan 5 encompasses a target for the occurrence of Salmonella in fresh pork, the occurrence must be 1% of below.

Intensified Salmonella surveillance

The results from the samples of fresh meat surveillance are also used in a so-called intensified effort. Here, the results for the past 12 months are calculated for each slaughterhouse. If the occurrence of Salmonella exceeds a set limit, the slaughterhouse must draw up a plan of action and corrective actions must be taken. Together with the other measures taken, intensified surveillance at slaughterhouses ensures constant focus on minimising the presence of Salmonella.

5.2.6 Monitoring of breeding and multiplying herds

Salmonella monitoring in breeding and multiplying herds has been compulsory since 1998. Ten blood samples are collected from all breeding and multiplying herds every month. The samples are submitted for analysis for presence of Salmonella antibodies. If the samples show signs of Salmonella infection, pen samples are obtained to determine the type of Salmonella and identify the areas where the Salmonella infection has occurred. At the same time, the producer is recommended to draw up a plan for the reduction of the occurrence of Salmonella.

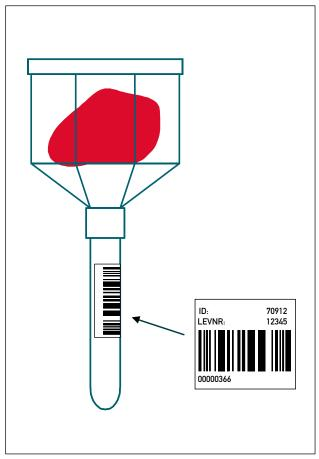
Herds with an increased level of occurrence are subject to a fine per breeding animal sold (industry initiative).

5.2.7 Monitoring of production herds Sow herds

Sow herds delivering piglets to finishing herds, where Salmonella problems have been identified (levels 2 or 3, see 5.2.8) must be notified to the Danish Agriculture & Food Council. The reported sow herds with salmonella status A and B (see salmonella declaration below) have a duty to take faecal samples to determine whether the source of the problems in the finishing herds relates to the sow herd in question.

Finishing pigs

If a pig becomes infected with Salmonella, its immune system starts to produce antibodies between two and four weeks. During the period of infection, the number of antibodies remains high and begins to decline when the infection subsides. The presence of Salmonella antibodies therefore indicates that the pig has been infected. The level of antibodies is therefore used as an indication of the level of Salmonella in the herds.



Salmonella surveillance of slaughter pig production herds is based on meat samples taken at the slaughterhouses. The samples are analysed for presence of salmonella antibodies and each herd has its salmonella level registered. The sample is put in a special container which collects the meat juice. The test tube containing the meat juice is clearly labelled with the herd of origin.

The level of Salmonella antibodies – the Salmonella value – is determined by an ELISA test. The samples are categorised as positive or negative samples. If the level of positive samples in a herd begins to increase, it may be an early warning that action has to be taken.

For herds that produce more than 200 finishing pigs a year, a number of samples for these tests are collected randomly at the slaughterhouse according to the number of pigs produced. Carcases that are to be tested are automatically selected after weighing at the abattoir. A meat sample of about 10g is removed and placed in a container and labelled so that pig and herd can be identified.

The sample is frozen and submitted for analysis. The results are collected in a Zoonosis Register managed by the Ministry for Enviroment and Food.

The results of Salmonella surveillance are assessed monthly, but the results of the examined meat juice samples are continuously accessible to the producer through the slaughterhouse's producer website. The monthly record includes the producer number, the date of the sampling, the number of samples collected and the number of positive and negative samples. The results of the last six months' surveillance of the herd also appear in the assessment. Thus, the producer and his advisers can continually monitor developments in the herd.

5.2.8 Determination of Salmonella level

Based on the samples collected in the previous three months, a monthly index is calculated for the herd and the level is determined as follows:

- Level 1: No or few positive samples.
- Level 2: A large number of positive samples.
- Level 3: The number of positive samples is too high.

Producers of herds designated at level 2 or 3 shall declare which sow herd the weaners were purchased from.

Salmonella slaughter deduction

If a herd has been classified as Level 2 or 3, a deduction will be made from the payment to the pig producer as shown below. The Salmonella deduction is decided and administered by the pig industry.

Salmonella level	% deduction in carcass value
Level 2	2%
Level 3 (first 6 months)	4%
Level 3 (over 6 months) ¹⁾	6%
Niveau 3 (over 12 months) ²⁾	8%

- 1) The first time a herd is rated Level 3, 4% of the carcass value will be deducted. If the herd returns to Level 3 during the subsequent five months, the 4% deduction remains in force. After that, it increases to 6%. If the herd reverts to Level 3 again over the subsequent 5 months, the deduction remains at 6%.
- 2) If the herd remains at Level 3 and has been subject to a deduction of 6% at any given time during the previous 12 months – the deduction increases to 8%. Once the herd has been out of Level 3 for 12 successive months, the deduction will fall to 4% the next time the herd is classified at Level 3.

5.2.9 Salmonella status for all pig herds

All pig herds are assigned a salmonella status which must be submitted when the animals are sold as breeding stock. For practical reasons, herds where livestock are not sold as breeding stock also receive a salmonella status. The reason for disclosing the salmonella status is that trade with pigs infected with the



Fresh meat is also tested for presence of Salmonella, with samples taken from carcases at the chilling stage. Only just above 1% of these samples taken are tested positive for Salmonella.

types of Salmonella, Typhimurium, Derby or Infantis, is the primary reason for the spread of Salmonella. Research has shown that herds that show positive for these types often remain positive for several years. By virtue of the fact that bacteria can be detected in these herds for long periods, the taking of new faecal samples from these herds does not provide any new knowledge about the occurrence of salmonella. In future, therefore, the herds' salmonella status must be declared on the basis of the existing data from the past five years, i.e. based on the results from faecal samples from the herd and meat juice samples from any related finisher herds.

Three categories

Herds are divided into three categories:

The herd receives a negative salmonella status (A) if no Salmonella is detected in faecal samples. If there are also slaughter pigs in the CHR number, they may not be at level 2 or 3 and/or Salmonella index in breeding pig herds must be 5 or below.

If Salmonella is established in faecal samples, or if a related finisher herd is, or has been, of level 2 or 3 (or with Salmonella index at or above 5), the herd receives positive salmonella status. The positive herds are divided into two subgroups according to which type of salmonella is found in the herd. This is due to the fact that there is special focus on the three types of salmonella that are of significance when pigs are bought and sold, i.e. Salmonella Typhimurium, Derby and Infantis. If one of these three types of salmonella is established in the herd or in a related finisher herd, which is, or has been, in level 2 or 3 (or with a Salmonella index at or above 5), the herd acquires a positive C Salmonella status while the other positive herds where other salmonella types have been established are designated B.

Salmonella status is updated monthly.

5.2.10 Control

All feedstuff companies are inspected, either by the Danish Veterinary and Food Administration or by means of an approved Code of Practice, which is implemented by the industry. In addition, the Danish Veterinary and Food Administration takes feed samples for Salmonella testing.

The breeding and multiplying herds are also tested for Salmonella infection by means of blood samples collected by the herd veterinarian.

The samples are analysed in an approved laboratory. If the analysis reveals too high a level of positive samples, then further faecal samples are taken from the herd.

In production herds that deliver more than 200 finishing pigs per year, serological tests are taken in proportion to the number of animals delivered. Based on these samples, the Danish Veterinary and Food Administration allocate a Salmonella level to all finishing herds. Pigs from Level 3 herds are transported separately and slaughtered under increased hygienic conditions. Random checks of slaughter hygiene are carried out. If Salmonella is detected over a set limit, the carcases are heat-treated to destroy the bacteria.

Every month, samples from fresh, chilled carcases are collected for Salmonella analysis.

5.2.11 Summary

The Salmonella Surveillance Programme in Denmark makes it possible to monitor the occurrence of Salmonella from primary production to the fresh meat at the slaughterhouses. The programme has been successful in limiting the spread of Salmonella in Danish pigs and kept the level to a minimum in finished products.

5.3 Influence on meat quality

PARAMETER	SECTION	QUALITY TRAITS	Uniform size	Lean meat percentage	IMF	Colour, appearancee	Drip loss PSE/DFD	Taste/smell (favour)	Tenderness	Durability
Breeding	(1.1-1.2)									
Cross-breeding	(1.2)									
Feed	(1.6)									
Time of delivery	(1.3-1.5)									
Delivery/Transport/lairage/ stunning (animal welfare)	(2.1-2.4)									
Slaughter	(3.4-3.9)									
Cooling, cooling chains, down-freezing	(3.11, 4.2, 4.5)									
Grading	(3.10-4.2)									
Cutting	(4.2-4.3)									
Packing	(4.4)									

Meat quality is assessed against a number of parameters. As has been described in earlier Sections, their significance varies from product to product.

The table above shows how individual quality parameters influence various quality traits throughout the production chain. The tight integration of all links in the production chain ensures that the quality traits are maintained throughout.



Danish pigs are very uniform in size. Using data from grading and weighing, the carcases can be carefully selected to ensure product consistency.

5.3.1 Meat quality traits

DFD:

DFD means Dark, Firm and Dry. DFD meat occurs when pigs are stressed at the time of slaughter, which causes their glycogen deposit to be used up. As a result, not so much lactic acid is formed and the pH level in the meat remains high. This ensures good water holding capacity but can reduce product durability. DFD does not normally occur in Danish pork.

PSE:

PSE means Pale Soft Exudative. A combination of genetics and environment results in PSE. PSE meat often arises from pigs carrying the Halothane gene, which is affecting the cell membrane and the water binding ability. Pigs bearing this gene are more easily stressed. The Halothane gene is no longer found in Danish pigs. Stressful handling of slaughter pigs prior to slaughter can also result in the development of PSE meat.

Uniform size

In Denmark, the average slaughter weight is 85 kilos (equating to a live weight of 110 – 115 kg). As a result of the integrated production system, the size of Danish pigs is very uniform. Moreover, based on data from grading and weighing, the slaughterhouses can carefully select carcases and chose cuts of a consistent size.

Lean meat percentage

The payment to the pig producer depends on slaughter weight and lean meat percentage. The grading system ensures that the abattoir knows exactly the lean meat percentage of the key areas of the carcass. This allows the slaughterhouse to select cuts of similar lean meat percentage.

Danish pigs have an average lean meat percentage of around 60%, which makes the carcases well suited for further processing and for providing lean products.

Intramuscular fat (IMF)

The meat's intramuscular fat content affects the taste, tenderness and juiciness of the fresh meat. A high IMF content means that the meat can accommodate variations in maturing and processing methods more easily, thus maintaining the eating quality, which is important for retail cuts. When the meat is used for further processing, a low IMF content is required because the leaner the meat, the greater the capacity for proteins to absorb brine and other ingredients used for further processing.

Trials have shown that an IMF content of around 2% is optimal for both retail cuts and processing. At an IMF content of 2%, the meat is sufficiently robust, has a good eating quality and is suitably lean for processing. At an IMF of 2%, the fat content is just visible.

In general, Danish pig meat is lean. For loin and similar cuts, the IMF content averages around 1.5% making it ideal for further processing as well as retail cuts.

Colour, appearance

The pigment content especially affects the colour of the meat and this increase with the age of the pig. As a result of the younger age of the pig when slaughtered, the colour of Danish pork tends to be light, but this may also be affected by the feeding method or breed, or indeed a combination of all three factors.



Danish pig meat has a light colour, but out-phasing of Hampshire from the breeding programme has resulted in a slightly darker colour of the meat.

The appearance of meat may be impaired if the pigs are stressed during transport, lairage and stunning. Stress can cause PSE or DFD meat as described below.

Some stunning methods can cause blood splashing which affects the appearance and the durability of the product. CO₂ stunning, as used in all Danish slaughterhouses, has reduced the extent of blood splashing to a minimum.

Drip loss / PSE / DFD

The pH level and a number of other factors affect the drip loss in fresh and frozen pork.

Immediately after slaughter, the pH level in meat falls as a result of the production of lactic acid in the muscle fibres. The pH reduction is stopped by cooling the meat as rapidly as possible after slaughter. At the same time, the chilling process has been optimised to minimise drip loss. This is achieved by reducing the average temperature of the meat to less than 7 °C without formation of ice crystals within the muscles of the meat resulting in a carcass temperature of 7 °C after 24 hours.

If the pigs are exposed to stress during transport to the abattoir, lairage and stunning, there is a risk of PSE meat (acute stress) or DFD meat (if the animals are exhausted). These factors render the meat unsuitable for processing and for human consumption.

Genetic traits also have an influence on PSE levels. After the removal of the Halothane gene from the Danish breeding system, the pigs have become less sensitive to stress and thus less inclined to develop PSE characteristics. This has resulted in low PSE prevalence and the absence of DFD characteristics.

Taste and smell

Fresh pork has a relatively mild taste and smell. The eating quality of pork is strongly influenced by the production method but the IMF content (see above) and the composition of fatty acids also plays a role. The composition of fatty acids can be controlled through feedstuffs. Therefore, the industry has developed guidelines for the composition of pig feed. In particular, there are fixed limits for the maximum content of strong tasting ingredients such as fishmeal.

Tenderness

The tenderness of the meat depends on the IMF content, the age of the animal, cooling of the carcass, the process of maturation and further processing. In addition, it also depends on the amount of connective tissue in the individual cut. Cuts from the belly, hock and foreend contain most connective tissue and therefore seem to be tougher than the muscles of the back. The linkages of connective tissue have an effect on toughness. Meat from young animals is more tender than meat from older animals since the number of cross-links increase with age. Danish pigs are around six months of age at slaughter.

Chilling of the warm carcass also influences the tenderness of the meat. If chilling is carried out too quickly, cold shortening occurs which causes the meat to be tough.

Maturation of the meat within 3 days or so, at a maximum temperature of 5°C, ensures tender meat, as a result of the enzymatic degradation of some of the proteins that bind the meat.

Durability

The durability of meat depends on a number of factors such as feed, storage temperature, and hygiene during slaughter and cutting, as well as the packaging method used.

Storage temperature is, of course, the most critical factor in durability. As a result of the high hygiene levels at Danish slaughterhouses, the meat has extensive durability both when chilled and frozen.

When frozen, the critical factor in the durability of Danish pork is normally fat rancidity. Thus, cuts with high fat content have a shorter durability than leaner cuts.

The composition and quality of pig feed also affects the meat's durability. This is particularly because certain fatty substances in pig feed result in shorter durability than others. In Danish pork, the composition of fatty acids is usually around 45% monounsaturated, approx. 15% polyunsaturated and approx. 40% saturated.

Animal welfare

All aspects of housing and pig handling are governed by EU regulation. Danish legislation and industry rules also apply, and these ensure high animal welfare levels at all stages of production, during transport and during the pre-slaughter stage at the abattoir.

5.3.2 Summary

The results of the action at all stages of the production chain ensure the following characteristics:

- Lean meat
- Uniform size of cuts
- Tender and tasty meat

- Good animal welfare
- Low prevalence of unfavourable quality traits (blood splashing, PSE and DFD)
- Good durability.

All these factors contribute to a product of high quality.

5.4 Quality management and control of the slaughter processes

This section describes the common features of the quality control systems applied at slaughterhouses within the Danish pig meat industry.

5.4.1 Legislation and industry agreements

All companies have implemented various types of quality control programmes based on prevention rather than control and linked to HACCP principles. Quality control targets relate to a number of key parameters such as taste, appearance and other attributes.

Some of the companies' quality control systems are identical. In relation to quality control, the companies have implemented the Global Red Meat Standard (GRMS) which, in addition to HACCP requirements and quality control systems, also ensure product consistency (see **www.grms.org**).

Production systems must ensure optimum quality. New equipment must be designed to ease the working process but also minimise the risk of production faults.

Detailed working procedures have been developed for each stage of the process. These procedures are part of the basic job description for individual operators and are carefully followed. Each operator does not perform any re-inspection of the proceeding parts of the process. Only cuts with readily identifiable defects are rejected.

5.4.2 Process control

On the slaughter line, the control of quality and food safety is almost one and the same. Therefore, many aspects of quality control are covered by the company's approved self-audit system.

		A RANGE AND A R	A Real Property lies and the lies of the l	and the second se
	182114	the second se	Carton Carton Carton	A 16-17 T
	178 ST. 194			the second se
N 1 1 1 1 1 1 1 1 1 1 1 1 1 1 1 1 1 1 1			6	
MARLON CHECK LAS		Same and the second	the second second	-
ALL DAY	a a a a a a a a a a a a a a a a a a a	the first of the	and the second	The second second
SA GA	al al a start of a	and the second of the	Little	- Tac A
2/1/2/2010	the state	1 Line	(Libertal	22
1 martin 1 martin	at 1 state	11177	the same the	
Total Contents	1 T T that I	and at a for	and of	-
- the second that the	tel late	1999 B B B B B B B B B B B B B B B B B B	12000	1-1-1
- the ment the	11-18854	4114	2412	1
	7 9 12 12 12 12 12	1774	2174	117
	at 1 th	J. P.t.	14410	
June Leven 2 10 1	1-11	4-517-4	el l'tot	112
at antime (scontaine	1441	1771	7410	
ater as from the	HT L+	1111	A manufacture of the	
(ferrer)	THAT	+112	ALC: NOT THE OWNER OF THE OWNER	
Anima +	TLA	1 Land		
a second second	1114	+11-	Statement Street Street	
ing the southing	1741	Att	4-11)	174
animalmine Landhing	the The	+11+	1 Ptt	12
Ineal remaining Monthless	and the	+TI	HID	174
neet remaining aboutder		THAT	THE	12
ain-meat temovine	11 1 1 2	411	-	
	- Lt	THI	141	12
all total	aunu T	+11	+11	114
bolle	wine +++	Lt	1 Ltt	12
in the second second	Lothing	LTI I	410	
and and	Nothing	112	TH	12
AL LINED TERMINE	(Hanning)	+tl	111	
	Nomine	E1 17	112	-
Carry manage	Horn	L+T.	12	
	Northing	217		
Hip bonen Loose bone	Hou	1 and 1		
Hole of Loose				
Lette ben Lette ben Foreitzi materials				-
Free to	1			and the second se
Leoreth diek				
and the second s	100			
a streets				
Others				
Ander				

On the slaughter lines, control of quality and food safety is almost one and the same. Therefore, many aspects of quality control are covered by the companies' approved self-audit system.

In addition, the Danish Pig Classification Authority (under the control of the Ministry for Environment and Food) tests the processes relating to grading and payment (e.g. treatment of rind and removal of tonsils).

All cuts are produced to meet detailed specifications. If noncompliances occur, the process is immediately corrected. Re-inspection of any rejected cuts is carried out according to specific rules.

Yield control is based on weight checks carried out at various stages of production. The carcass weight allows the company to predict the weight of individual cuts. If there is a difference between actual and expected weight, this may be due to incorrect cutting which is then investigated and rectified.

5.4.3 Verification

The effectiveness of the quality control system is tested by spot checks at specific stages of the production process and random samples of the finished product.

The results are collected daily and communicated to relevant management, so corrective action may be taken immediately. The results of the spot checks are used to indicate longer-term trends so emerging problems can be identified and resolved at an early stage.

The increase in automation of slaughter line equipment has led to increased demands on process control, as the quality of each process is more dependent on the quality of previous processes.

5.4.4 Summary

Danish pig meat industry has developed comprehensive quality control systems. Systematic re-inspection verifies uniform high quality of the finished products. For the purpose of additional quality assurance and documentation, the slaughterhouses have implemented the Global Red Meat Standard (GRMS).



5.5 Traceability

Marking, registration and documentation is undertaken at all stages of pork production. The purpose is to maintain the overall safety of Danish pork and, more specifically, ensure that:

- The meat is of Danish origin and comes from healthy animals
- The meat is free from food hazards.

The Danish system allows pork to be traced back to the place of slaughter and then back to a small group of farms, who delivered pigs on a particular day.

5.5.1 CHR Identification

In Denmark, all cattle and pig farms are registered with a herd number, the CHR number, in the Ministry for Enviroment and Food Central Husbandry Register (CHR). The register contains up-to-date information on:

- Herd number (CHR number)
- Name of user (owner, manager or tenant)
- Name and address of the owner
- Address of the farm where the herd is kept
- Species of animal and production type (e.g. finisher pigs)
- Average number of animals
- Name, address and practice number of the veterinarian attending the herd
- The five-digit supplier number applied to pigs before delivery for slaughter.

The CHR number is used in all contact with the authorities, including the on-going Salmonella control system.

The CHR system provides an overview of all herds in Denmark. A herd can be quickly identified together with information relating to all other herds in the same area. By means of the CHR numbering system, it is easy to combine a large amount of data on the herds. This can be utilised for research purposes when well-defined sampling is needed or to investigate factors contributing to the spread of disease.

In case of more serious disease outbreaks, the CHR register makes it possible to stop the movement of pigs in a defined area immediately, thus avoiding disease spread.

5.5.2 Marking, registration and documentation

The key elements of the marking, registration and documentation of pigs and pig meat are shown in the following two charts. The first (Figure 9), covers Marking, with the letter 'M' representing each key stage. The second (Figure 10) covers Registration and Documentation, with the letter 'D' representing each key stage.

Earmarking of pigs

In Denmark, all pigs must be marked with an approved ear tag before the animals leave the herd of origin, i.e. the herd of birth (M1). The following exceptions are allowed:

- Pigs, which are tattooed on the gammon and transported directly to a Danish slaughterhouse (M3)
- Pigs that are transported as "group delivery of finishers"
- Casualty pigs going for rendering
- Batches of pigs, which are moved without being traded (e.g. within multi-site systems)
- Batches of pigs, which are transported under a fixed agreement between seller and purchaser (M2).

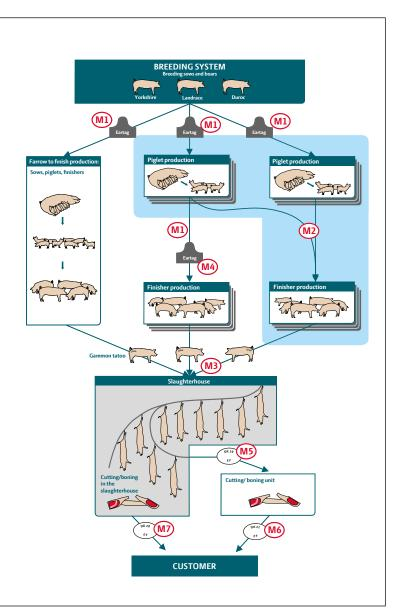


Figure 9: Marking of pigs and pork.

The ear tag must be approved by the Danish Veterinary and Food Administration and bear the CHR number of the herd in which the earmarking was carried out.

Breeding traits

The Danish pig breeding programme, DanBred seeks to improve the selected breeds. The results of the genetic work are passed on to commercial production through sales of breeding animals and semen. Documentation accompanies each breeding animal providing breeding traits, breed combinations, health status, etc. (D1). This information is also collated in the records of the breeding herd itself.

The registrations by the farmer

The farmer must record all pigs entering and leaving the herd as well as the CHR number of both the supplier and recipient of pigs (D2). The majority of Danish pigs remain on the farm of birth. A number of piglets are sold after weaning. Approximately 80 per cent of the domestic trade in piglets is based on fixed agreements between a finishing producer and one or several producers of piglets in so-called supply agreements. In addition to price and information relating to the health status of the herd of origin, the supply agreement usually includes a complete health certificate (D3).

As part of the supply agreement, a transport document (D4) must accompany each batch of pigs providing information about the following factors:

- CHR number, name and address of supplier and purchaser
- Name and address of haulier
- Number of animals
- Date of transfer.

By only receiving piglets from one or a few known herds (no more than five) a producer may effectively safeguard his herd against introduction of disease in the best possible way. At the same time, the origin of the pigs delivered can easily be documented.

The remaining 20 per cent of the domestic trade in piglets takes place via a pool arrangement (M4), in which a purchaser receives piglets from different pig producers (whose herds may also be identified by means of ear tags). The piglets are sold before they leave the herd, ensuring that the purchaser is always known. The purchaser will also know the health status of the piglets.

In addition to the registration made by the farmer, the haulier must record the date of transport, number of animals, the supplier and purchaser for all pigs, which are not sent directly to a Danish slaughterhouse (D5).

Both types of delivery agreements must be accompanied by transport documents ensuring that the purchaser always knows the supplier of piglets. Thus, it is not possible to receive pigs of unknown origin in Denmark.

Veterinary Medicine

Danish pork must be free from veterinary residues and stringent rules govern the use of antibiotics for pigs. The veterinarian may only prescribe antibiotics after a specific diagnosis. The veterinarian then issues a prescription for the medicine with a written instruction on its proper use stating the withdrawal period (D6). The veterinarian keeps a journal of all the herd visits in which medicine was prescribed. At the same time the farmer must record the use of medicines and the animals treated (D2).

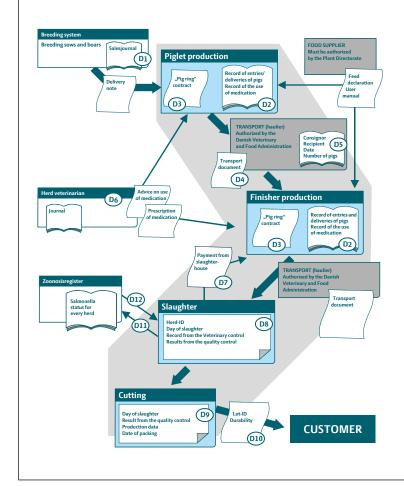


Figure 10: Registration and documentation.

Marking of pigs sent for slaughter

The slaughterhouses only receive pigs directly from producers. The transport of pigs for slaughter is co-ordinated by the slaughterhouse, which has a contract with each haulier. The haulier has to retain information relating to place of dispatch and destination and the owner of the animals. Before the pigs are loaded, the pig producer must mark all his pigs with a five-digit number (M3) on each gammon in order that the abattoir can identify the supplier. If the pig producer is delivering a full load of animals and not mixing with animals from other suppliers, pigs may not be marked if the slaughterhouse has a traceability system that can handle this type of delivery.

Registration at the slaughterhouse

During the slaughter process and no later than the weighing of the carcass, the ID number of the gambrel is automatically read and manually linked to the supplier number. Both numbers are stored as one in a computerised system (D8).

All data generated on the slaughter line (weight, lean meat percentage, presence of coloured hair follicles, veterinary observations), are linked to this number in the computer via automatic readings of the ID number of the gambrel.

Control, collection and publication of the results from Salmonella surveillance and other specific bacteriological examinations are also handled via the supplier number and the ID number of the gambrel.

The data accessed from the computer is used to calculate payment to the pig producer (D7). In addition to the data directly related to payment (weight and lean meat percentage), the producer receives other information which is relevant to his production, including any formal observations or remarks by the veterinary inspector.

Only carcases approved by the veterinary inspector can be sent on for chilling and cutting. Data from the weighing and grading procedures are used for grading carcases (D9). Carcases with similar characteristics are collected and used selectively to ensure the best possible uniformity in finished products.

Identification after the veterinary inspection

After the pigs have been slaughtered and declared fit for human consumption by the veterinary inspector, the carcases are stamped in accordance with the EU regulations with an EU-approved authorisation number, which is allocated to the company by the Danish Veterinary and Food Administration (M5).

If carcases are cut in a separate plant, the meat must be marked with the authorisation number of the cutting plant. If cuts are delivered to produce meat products at a separate plant, they must be marked with the authorisation number of the plant (M6). If slaughter, cutting and production are performed at the same plant, only one registration number needs to be applied (M7).

Meat cuts and meat products must be accompanied by information identifying the specific lot number (D10). If a date of minimum durability or the 'use by' date is labelled on a product, this information may be used as lot-ID provided that the date consists of at least the day and month. For non-prepacked products, the information related to the lot may be contained in accompanying commercial documents.

Retail packed meat must be labelled with the name of the distributor, or the company packing the product, or the manufacturer of the product in conformity with the EU Council directive (2000/13/EEC)

5.5.3 Traceability

Meat at retail level can be traced back to the cutting plant by means of the authorisation number of the plant (M6/M7).

Identification of pigs and pig meat

	IDENTIFICATION	EU LEGISLATION	DANISH LEGISLATION
Producer (sales of piglets)	Ear tag (M1)	92/102/EEC	Regulation No. 1066/2005
Producer (to slaughterhouse)	Producer No. (M3)	92/102/EEC	Regulation No. 1066/2005
Slaughterhouse	Authorisation No. (M5)	853/2004/EC	853/2004/EC
		854/2004/EC	854/2004/EC
Cutting plant	Authorisation No. (M6)	853/2004/EC	853/2004/EC
		854/2004/EC	854/2004/EC
Production plant	Authorisation No. (M6/M7)	853/2004/EC	853/2004/EC
Meat cutting	Authorisation No. + lot-id	853/2004/EC	853/2004/EC
Meat product	Authorisation No. + lot-id + declaration	853/2004/EC	853/2004/EC
		2000/13/EU	Regulation No. 1308/2005

The name of the manufacturer or distributor must appear on the packaging. The company is then able to trace back the product on the basis of information on the product type.

On retail packaging, the meat must be labelled with the manufacturer or packer's EU-approved authorisation number in addition to the lot identification. By means of the authorisation number, all fresh meat and meat products can be traced back to the plant where the meat was last processed (M6/M7).

If the meat has been cut or processed at a separate plant, the product can be traced to the slaughterhouse by means of documents accompanying the meat. Based on the lot identification documents, the slaughterhouse can trace back the product to the date and time of production (D10) and, thus, find additional specifications of the meat (e.g. weight, lean meat percentage). On the basis of the product specifications, the slaughterhouse is usually able to trace the meat back to a group of carcases, since the carcases were identified in accordance with these specifications (D9, D8). The serial number of the carcases is attached to the supplier number on the basis of

which the meat can be traced back to a group of pig producers (D8).

5.5.4 Application of the system in practice

Pigs from herds delivering more than 200 slaughter pigs annually are tested for Salmonella antibodies by a programme of random sampling at the slaughterhouses. The number of samples is determined by the number of slaughter pigs delivered to the abattoir and the specific herd's current Salmonella status. The carcases to be tested are selected after weighing at arrival to the slaughterhouse. When a carcass has been selected for examination, the Danish Zoonosis Register is informed of the supplier number of the herd (D11). After classification and marking, a meat sample of 10g is collected. The sample is stored in a special container labelled with a bar code containing the supplier number, the ID number of the gambrel, slaughterhouse and so on, to ensure unambiguous identification of the supplier of the carcass. The sample is frozen and submitted to an approved laboratory, which conducts the analysis for presence of Salmonella antibodies.

In the Zoonosis Register, the supplier number is linked to the CHR number. When the result of the sample analysis is known, it is linked to previously held registrations to obtain the Salmonella status of the herd. The result is sent to the slaughterhouse (D12). Every month, in conjunction with his payment from the slaughterhouse, the pig producer receives information about the result of each meat sample (D7) as well as a complete statement of the Salmonella level of his herd.

This detailed and rapid response from the Salmonella screening programme enables each pig producer to be kept informed of any changes in his herd's Salmonella status at an early stage. In this way, the pig producer and his advisors are able to monitor the Salmonella status of the herd very closely.

5.5.5 Tracing to the herd of origin

The origin of every pig moved is known throughout the production chain. If a recipient identifies any errors these can be immediately corrected. When a pig is moved, both the supplier and the purchaser record its origin and destination. This double set of records ensures that all pigs in Denmark can be traced, allowing quick intervention in case of disease outbreak.

Traceability information at the slaughterhouse is used practically in the management of the Salmonella Surveillance Programme. Records are also utilised at the slaughterhouse in other areas, such as residue surveillance.

The common rules adopted by Danish pig producers and the full traceability of all Danish pigs assure the production of safe and high-quality pig meat.

Appendices

Appendix 1	
Use of veterinary medicines	135
Appendix 2	
List of prohibited materials in feed	136
Appendix 3	
Maximum levels of undesirable substances in feed	137
Appendix 4	
Micro-minerals and vitamins	138
Appendix 5	
Conditions for delivery of pigs	139
Appendix 6	
Guidelines for production of quality meat	140

Appendix 1 Use of veterinary medicines

Extracts from regulation regarding veterinarians' use, supply and prescription of medicines for animals (Reg. no. 785/2010).

Section 3: "Prohibition of and restriction in use of specific hormones etc."

§ 9

The use of veterinary medicines or substances mentioned in Appendix 3 is banned (Appendix 3: Thyrostatics, stilbenes and stilbene combinations, estradiol 17 beta and ester-like derivatives).

§10

The use of veterinary medicines or substances with androgen, progestin or estrogen effects and of betaagonists for productive livestock are prohibited albeit c.f. §§ 13-16.

§11

Use of veterinary medicine or substances with hormonal or hormone-like effect for livestock and fur animals for growth or performance-enhancing purposes is prohibited.

Section 4:

"Veterinary medicines restricted to veterinarian use" §17

The treatment of animals with prescription medicines consisting of the following may only be performed by the veterinarian personally and the veterinarian may not supply or prescribe the medicines:

- 1) Analgesics for injection, excluding non-steroid anti-inflammatory medicines
- 2) Anaesthetics for inhalation or injection
- 3) Opioides, opiates, barbiturates, benzodiazepines and psychosedatives

- 4) Seleniferous substances for injection
- Parasympatomimetics for injection and parasympatolytics 5) for injection
- 6) Sympathomimetics for injection and sympatholytics for injection
- The following hormones and other compounds with 7) hormone-like effect for injection: a) adrenocorticotrope hormones b) natural and synthetically produced adrenal steroids c) oxytocin and oxytocin analogues d) prostaglandines and prostaglandine analogues
- Veterinary medicines approved only for intravenous 8) administration, albeit Section 19, paragraph 2.

Paragraph 2. The veterinarian may, notwithstanding paragraph 1, point 3, supply or prescribe opioides, opiates, barbiturates, benzodiazepines and psychosedativa for oral administration for the treatment of animals other than food producing animals.

Paragraph 3. The veterinarian may, notwithstanding paragraph 1, point 7, c, supply or prescribe oxytocin and oxytocinanalogues for other medical care than vestimulation for use in 1) herds with no health advisory agreement or with a basic agreement for up to five days on condition that the veterinarian has begun the treatment of each animal, 2) herds with health advisory agreements optional module for up to 35 days, for herds in GLP, however, up to 42 days.

Paragraph 4. In instances mentioned in paragraph 3, nos. 2-4, the veterinarian may only supply medicines for the first five days.

Paragraph 5. The Danish Veterinary and Food Administration may, upon application in specific cases, grant exemption from paragraph 1.



Appendix 2 List of prohibited materials in feed

The Danish Veterinary and Food Administration's Regulation No. 1023/2010.

The Danish Plant Directorate's Regulation No. 1023/2010

The following raw materials may **not** be used in feed mixes:

- a) Manure, urine including intestinal contents and waste
- b) Leather and cuttings
- c) Seeds, grains and plants treated with fungicides
- d) Wood, sawdust etc. from any trees treated with wood preservative
- e) Sewage sludge
- f) Solid urban waste, for example, household rubbish
- g) Catering and similar wastes excluding discarded food products of vegetable origin
- h) Food packaging and other remnants
- i) Animal protein

Appendix 3 Maximum levels of undesirable substances in feed

The Danish Veterinary and Food Administration's Regulation No. 1023/2010

SUBSTANCE (ION, ELEMENT)	Feedstuffs	Maximum content in mg/kg (ppm) calculated on the basis of water content at 12%
Arsenic	Feedstuffs excluding:	2
	- phosphates and feedstuffs processed from fish or other marine animals	10
	Whole feed mixes	2
	Supplementary feed mixes excluding: - mineral feeds	4
Lead	Feedstuffs excluding: - phosphates	10 15
	Whole feed mixes	5
	Supplementary feed mixes excluding: - mineral feeds	10 15
Quicksilver	Feedstuffs excluding: - feedstuffs processed from fish or other marine animals	0.1 0.5
	Whole feed mixes	0.1
	Supplementary feed mixes	0.2
Nitrite	Fish meal	30 (expressed as sodium nitrite)
	Whole feed mixes	15 (expressed as sodium nitrite)
Cadmium	Vegetable based feedstuffs	1
	Animal based feedstuffs	2
	Phosphates	10
	Whole feed mixes	0.5
	Mineral feed mixes	5
PRODUCTS		
Alpha toxin B1	Feedstuffs:	0.02
	Whole feed mixes for pigs and poultry (excluding young animals)	0.02
	Other whole feed mixes	0.01
	Supplementary feed mixes for pigs and poultry (excluding young animals)	0.02
	Other supplementary feed mixes	0.005
Prussic acid	Feedstuffs	50
	Whole feed mixes	50
Ergot of rye (Claviceps purpurea)	All feedstuffs containing unmilled cereals	1000
DDT	All feedstuffs, excluding fats	0.05
	Fats	0.05
	Feed mixes	0.75 ng WHO-PCDD/F-TEQ/kg ¹

Appendix 4 Microminerals and vitamins

Maximum content of micro minerals in whole feed for pigs:

Micromineral	Whole feed, maximum mg/kg (ppm)*	
Iron – Fe	750	
lodine – J	10	
Cobalt – Co	2	
Copper - Cu	Until 12 weeks: 170	
Copper - Cu	After 12 weeks: 25	
Manganese - Mn	150	
Zinc – Zn	150	
Molybdenum - Mo	2.5	
Selenium - Se	0.5	

* The maximum amount allowed in the feed.

Maximum content of vitamins:

Vitamin A Maximum 13,500 I.U. per kg whole feed for finishing pigs

Vitamin D Maximum 2,000 I.U. per kg whole feed

Appendix 5 Conditions for delivery of pigs

A pig is suitable for delivery in the following circumstances:

- Normal behaviour
- Eating and drinking as normal
- No signs of lameness are apparent and the animal puts equal pressure on all four legs
- All quarantine periods have been adhered to and the animal has not been fed in the five hours prior to loading.

A pig is unsuitable for delivery in the following circumstances:

- Body temperature above 39.5 °C
- Outbreak of flu or pleuropneumonia
- Suspected swine fever, PDNS or erysipelas
- Hernia affecting walking ability or the animal's overall well-being or leading to lesions or sores.

Tail bites or other wounds that display the following characteristics:

- Bleeding
- Effect on the overall well-being of the animal
- Exposed tendons and bones.

Handling injured animals:

Lameness:

Pigs must be transferred to sick pen and treated. Pigs with chronic lameness or broken bones must be put down.

Acute hernia:

Pigs with hernia should be slaughtered before the hernia becomes serious. Pigs with acute hernia must be put down.

Pigs with a hernia that are not affected, i.e. have problems walking, or have lesions and sores, must be housed in a separate pen and loaded separately.

Pigs with hernia that do not have problems walking must be transported separately to the abattoir.

Tail bites:

Pigs with serious tail bite injuries must be put down.

Suspected swine fever or PDNS:

The veterinarian must be called in the event of suspected swine fever or PDNS – the pigs must not be sent for slaughter.



Appendix 6 Guidelines for production of quality meat

- No use of pig breeds carrying the RN- gene or halothane-sensitive pig breeds.
- 2. Before slaughter, animals should fast a minimum of 12 hours and for no longer than 22 hours.
- 3. The stress level of the animals during collection, transport and at the abattoir should be kept as low as possible. This can be achieved by the following measures:
- Avoid mixing of pigs from different pens
- No use of electric goads
- Ensuring that pigs calm down during lairaging
- Group stunning of the pigs as soon as possible.
- 4. Warm air intake during the slaughter process must be minimised.
- 5. The chilling process must be organised to avoid a rapid or slow chilling process:
- Chilling tunnel: temperature: - 18 - -22 °C air exchange rate: 3-5 m/s processing time: 70 minutes approx.
- Equalisation rooms: temperature: 4.5 °C air exchange rate: 0.1-0.2 m/s room humidity: 85-95% r.h. equalisation time: 16-20 hours 4-5 pigs per meter sliding pole

- Once chilled, the meat temperature must be maintained and must not exceed 7 °C until any freezing of the meat takes place.
- before cutting, the temperature of the carcases must be fully equalised (see 5), at a level of max. 7 °C.
- 7. Any compression of meat during handling and storage must be avoided.
- 8. Cuts of fresh meat should mature at 2-4 °C for min. 3 days calculated from the time of cutting.
- 9. Freezing must be carried out as quickly as possible after boning. As a minimum requirement, an average nucleus temperature of -12 °C must be obtained within 24 hours. After this time the products may be taken to a cold store.
- 10. The temperature in the frozen meat must be maintained at max. -18 °C until thawing, and the meat must be used rapidly after thawing.





 Danish Agriculture & Food
 Current

 Axelborg, Axeltory 3
 T
 +45 3339 4000

 DK-1609 Copenhagen V
 F
 +45 3339 4141

E agricultureandfood@lf.dk W www.agricultureandfood.co.uk